

Mediterranean MoU on PSC



Mediterranean Memorandum of Understanding on Port State Control

Annual Report 2006



FORWORD

We are pleased to present the second issue of the Annual Report on Port State Control in the Mediterranean Region. This annual report outlines recent activities & general introduction to the developments in the region with statistical port State inspection data conducted by the member Authorities of **Med MoV** in the year 2006.

The Member Authorities of the Med MoV are committed to achieve the objectives of improving maritime safety, working and living conditions as well as the protection of the marine environment. They are also committed to face the new set of challenges to ensure ship and port facility security. Taking lead from the Declaration at the end of the First Joint Working Session of the Committees of Black Sea MoV and Med MoV on Port State Control, the Committee decided to take steps towards furthering the cooperation with other MOVs in general and Paris and Black Sea MoV in particular.

This annual report highlights activities and developments of port State control in the Mediterranean region during the year for review. As usual, the report also provides tables and figures of statistics and analysis summarizing the results of port State inspections conducted by member Authorities in 2006.

The Med MoU will further improve and harmonize Port State Control activities in the region and continue to co-operate with parties concerned so as to eradicate operation of substandard ships in the region.

Chairman Secretariat

Port State Control Committee

Med MoV Secretary



CONTENTS

OVERVIEW

General Introduction	4
Review of Year 2006	5
Med MoU Computerized Information System	7
Training	8
Co-operation with International and Regional bodies	8
Med MoU Secretariat	9

STATISTICAL ANNEXES

STATISTICAL ANNEXES	
Contribution of Mediterranean MoU Members to Inspections / Detaintions in Year 1998-2006	11
Number of inspections	11
Number of detentions	12
detentions in % of inspections	12
MoU inspections for year 2006	
Annual Figure	13
Number of inspections with deficiencies	14
Number of inspections without deficiencies	14
Number of detention	15
Number of ships detained	15
MoU inspection %	16
MoU's effort / member Comparison	16
Number of Inspection per major Ship type	17
Number of detention per major Ship type	18
Number of deficiencies per major Ship type	19
Number of deficiencies per major Action taken	20
Statistical Summary 2006	
Summary Inspection/Detention/inspection with deficiencies	21
Summary of nature of deficiencies	22
Summary of action taken	23
Summary of inspection, deficiencies, and detention per ship type	24
Summary of deficiencies per action taken	25
Detailed annual figures 2006	
Detention per MoU Member & per Flag State	26
Detail inspection/detention/ % per Flag State	34
MoU Member states Focal Points	42
rucai ruiilis	



OVERVIEW

General Introduction:

This Annual Report on port State control in the Med MoU region is published under the auspices of the port State control committee of the Memorandum of understanding on port State control in the Mediterranean Region (Med MoU). This annual report is the second issue and covers port State control activities and developments in the year 2006.

In accordance with the provisions of the Memorandum, the Authorities which have signed and formally accepted the Memorandum or which have been accepted with unanimous consent of the port State control committee would become full members currently; the Memorandum has 10 full members namely: Algeria, Cyprus, Egypt, Israel, Jordan, Lebanon, Malta, Morocco, Tunisia and Turkey.

The Port State Control Committee established under the Memorandum Monitors and controls the implementation and on-going operation of the Memorandum.

The Committee consists of representatives of the member Authorities and also observers from the maritime Authorities and the inter-governmental organizations which have been granted observer status by the committee, namely: International Maritime Organization (IMO), International Labour Organization (ILO), Paris MoU and the Black Sea MoU. The Secretariat of the Memorandum is located in Alexandria, Egypt.

For the purpose of the Memorandum, the following instruments are the basis for Port State Control activities in the region:

- * The International Convention on Load Lines, 1966;
- * The International Convention for the Safety of Life at Sea, 1974 (SOLAS 74);
- * The Protocol of 1978 relating to the International Convention for the Safety of Life at Sea, 1974;
- * The International Convention for the Prevention of Pollution from Ships, 1973, as modified by the Protocol of 1978 relating thereto (MARPOL 73178);
- * The International Convention on Standards of Training, Certification and Watch keeping for Seafarers, 1978 (STCW 78);
- * The Convention on the International Regulations for Preventing Collisions at Sea, 1972;
- * The Merchant Shipping (Minimum Standards) Convention, 1976 (ILO Convention No. 147);



REVIEW OF YEAR 2006

For inter-regional co-operation on port State control, Med MoU had established good relationship with other MoUs, in particular the Paris MoU and Black Sea MoU.

The first joint Working Session of the port State control committee of the Mediterranean and the Black Sea MoU was held in Istanbul, 20th April 2006. The first joint session opened under the Chairmanship of the Senior Chaiman Mr. Lino VASSALO (Malta).

The meeting was attended by the representatives of the member Authorities of the Black Sea MoU: Bulgaria, Georgia, Romania, the Russian Federation, Turkey and Ukraine. The Med MoU Member Authorities: Algeria, Cyprus, Egypt, Israel, Jordan, Lebanon, Malta, Morocco, Tunisia and Turkey; chairman of the IMO Maritime Safety Committee (MSC) Mr. Igor Ponomarev (Russian Federation) and observers from Italy, Spain, Republic of Moldova, the International Maritime Organization, the United States Coast Guard, the Secretariat of the Paris Memorandum of Understanding (Paris MoU) the West and Central Africa Memorandum of Understanding (Abuja- MoU) and the Black Sea Comission.

Port State Control Committee

Eighth Committee **Meeting** was held from 17th April - 20th April 2006. Delegations from the Maritime Administrations of the all Med MoU Member States attended the meeting along with representatives from IMO, REMPEC, Paris MoU, Black Sea MoU, West & Central Africa MoU, U.S. Coast Guard, Italy and Spain participated as observers.



The Med MoU 8th Committee meeting 17th April – 20th April 2006

Moreover, the Committee made discussions and decisions regarding the following:

- The Committee noted with appreciation the signed Agreement of Cooperation between the IMO and the Med MoU on PSC and approved the participation of the Secretariat to the IMO Meetings as IGO and in particular its participation to the flag state sub- Committee Meetings.
- The Committee noted the progress of the Med MoU IC and decided to held a Working Group meeting for Data base manager in October 2006 at Casablanca before the Committee Meeting in November 2006.



- The Committee instructed the Information Centre to prepare a study concerning to the co-operation with Equasis to be presented to the next Meeting.
- The Committee has noted with confirmation the planning proposal for the PSC's exchange programme between the Med MoU and the Black Sea MoU.

The Committee noted with appreciation the development and progress of the Turkish Port State Control.

The Committee noted also with appreciation the establishment of the Egyptian PSC regime starting from the 1st of July 2005.

The First Joint Working Session of the Committee of the Med MoU and Black Sea was held on the 20th of April 2006 under the Chairmanship of the senior Chairman Mr Lino VASSALO (Malta) and the representatives of the Joint Session agreed upon the Black Sea MoU and the Mediterranean PSC Declaration.



The First Joint Working Session of MedMoU & Black Sea 20th of April 2006



The Ninth Committee Meeting (1st extra ordinary) was held from 27th November till 28^h November 2006 in Istanbul – Turkey.

The meeting was attended by representatives of the member Authorities of Cyprus, Egypt, Israel, Jordan, Malta, Morocco, Tunisia Turkey, IMO, Black Sea MoU, West & Central Africa MoU, Riyadh MoU and the Vina del Mar Agreement.



The Med MoU 9th Committee meeting 27th November – 28th November 2006

The Committee has approved the following:

- The Committee approved the Riyadh MoU Agreement with the Med MoU Information Center.
- The Committee agreed the use of new acronyms for
 - 1- CIMED for Med. MoU Information Centre
 - 2- MEDSIS for Mediterranean Sea information system
- The Committee has approved to officially launch the Public Website by the 7th of March 2007(Anniversary Data of Launching MEDSIS)
- The Committee has approved the DBMWG02 to be held 3months before the committee meeting in 2008.
- The Committee approved to establish the Management advisory Meeting.

The Tenth Session of the Port State Control meeting will be held during the period from September till November 2007.

MED MOU COMUTERIZED INFORMATION SYSTEM

For reporting and storing port State inspection results and facilitating exchange of information in the region, a computerized database system, the Med MoU Computerized Information System (MEDSIS), has been established. Access to MEDSIS Application for all users is through the address





http://www.medmou.org/psc-main-ic.htm.

Immediately prior to the 9th Committee Meeting (1st extra ordinary), **the first Med MoU Data Base Managers working group (DBM)** was conducted on 30-31 October 2006 at Casablanca, Morocco. The 1st session of DBM was chaired by Mr. Mohamed MARZAGUI, Head of Moroccan Delegation

Among other things, the major issues deliberated and considered by the DBM Meeting include:

- detailed statistics on PSC;
- Using MedEA application;
- information exchange with other MOUs;
- comparison study with other MOUs;
- Updating and upgrading of MedEA Information system;
- Med MoU public web site
- Exchange data with Lloyd's Register Fairplay.

The outcome of proceeding of the DBM meeting was reported to the Committee, together with recommendations and suggestions on the matters concerned.

TRANING

MED MOU-BLACK SEA MOU PSCO EXCHANGE PROGRAMME

Based upon Maritime Authorities submission of proposals for both receiving and sending PSCOs, both Secretariat prepared coordinated 2007 PSCO Exchange programme and circulated it to the Maritime Authorities for confirmation.

CO-OPERATION WITH OTHER REGIONAL PORT STATE CONTROL AGREEMENTS

From an international perspective, establishment of regional port State control cooperation has been widely accepted as an effective measure to combat substandard ships on a global basis.

IMO approved granting IGO status to the Med MoU and other seven MOUs .Participation by PSC regimes at IMO meetings would facilitate deliberation on PSC related matters and benefit constructive between flag and port States.

Med MoU has established and maintained effective and close co-operation with Paris and Black Sea MoU at the administrative and the technical levels.



MED MOU SECRETARIAT

The Mediterranean Memorandum of Understanding Secretariat is based at Alexandria in Egypt. The Secretariat is governed by and accountable to the Committee of the MED MOU on Port State Control. It services the Committee meeting and assists the Committee in its activities.

The MED MOU Secretariat is headed by the General Secretary, Adm. Sherin ELKADY and Capt. Emad ISLAM as Deputy Secretary.

CONTACT DETAILS

Postal Address: MEDMOU Secretariat, 23 Mohamed Fawzi Moaz Street–Smouha

(Kasr El Orouba) Flat No.1306- Alexandria; Egypt

Email Address: medmou@dataxprs.com.eg

Website : www.medmou.org

Telephone : +(203)9578088

+ (203) 9578089

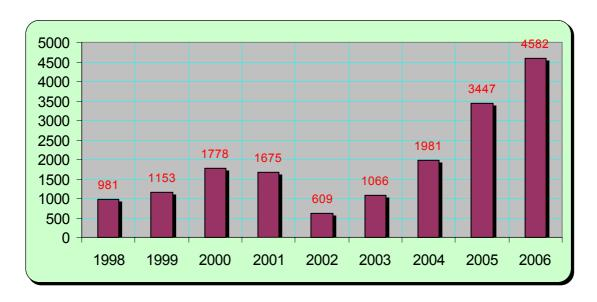
Fax : +(203)9578084

Annual Report 2006^(*)

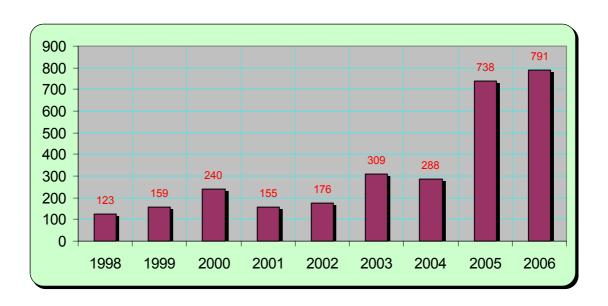
Contribution of Mediterranean MoU Members to Inspections / Detaintions in Year 1998-2006

					Insp	ections									Detai	intions				
Country	1998	1999	2000	2001	2002	2003	2004	2005	2006	Total	1998	1999	2000	2001	2002	2003	2004	2005	2006	Total
Algeria		59	211	30			488		7	795		0	1	0			9	0	3	13
Cyprus	114	116								230	18	22								40
Egypt	686	327	558	450	174	182	394	103	1320	4194	27	9	1	8	1	2	1	6	180	235
Israel	162	260	219	119	241	269	58		_	1328	78	96	85	6	103	62	7			437
Jordan		52	168	284		49	209	280	312	1354		0	3	1		4	13	24	17	62
Lebanon					_		202	314	292	808							0	0	0	0
Malta				_	_	211	53	244	279	787						17	4	24	24	69
Morocco	6	283	265	80				456	371	1461	0	17	40	1				62	85	205
Tunisia	11	3	26	78				183	232	533	0	0	1	0				10	15	26
Turkey	2	53	331	634	194	355	577	1867	1769	5782	0	15	109	139	72	224	254	612	467	1892
	981	1153	1778	1675	609	1066	1981	3447	4582	17272	123	159	240	155	176	309	288	738	791	2979

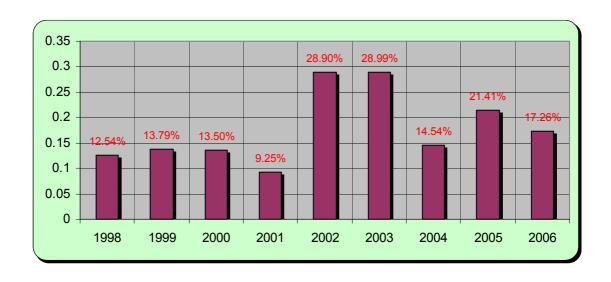
Number of inspections



Number of detentions



Detentions in % of inspections





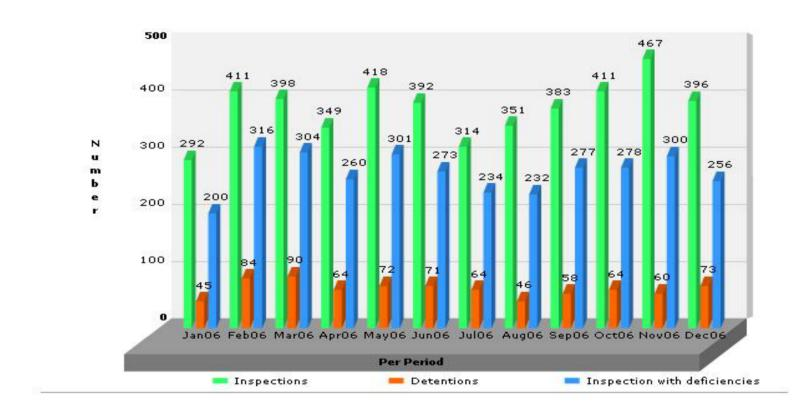
MoU inspections for year 2006

Annual Figure

Number of Inspections, Detentions, Inspections with deficiencies

For 2006

Inspection: 4582 Detention: 791 Deficiencies: 3231



^{*} The statistical report in its present form may not contain whole inspection data due to non availability of information in the initial stages of information system.



For 2006

Number of inspections with deficiencies

Number of inspections without deficiencies

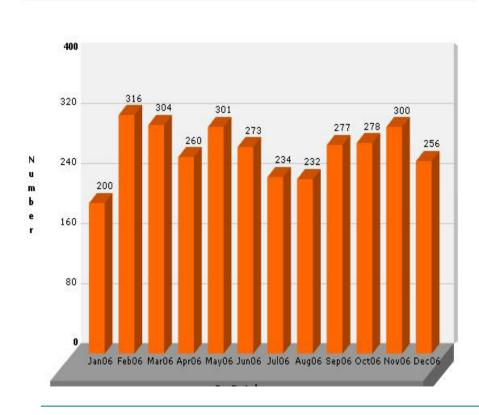
Number of Inspections with deficiencies

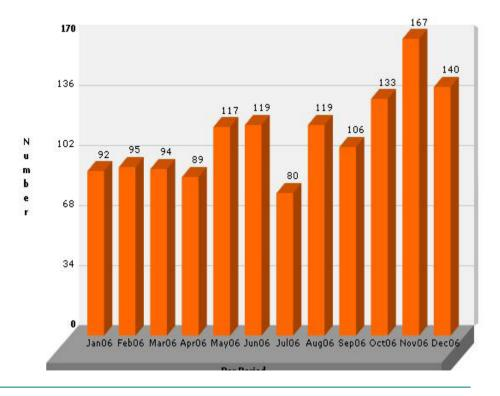
Total: 3231

For 2006

Number of Inspections without deficiencies

Total: 1351





^{*} The statistical report in its present form may not contain whole inspection data due to non availability of information in the initial stages of information system.



Number of detention

Number of ships detained

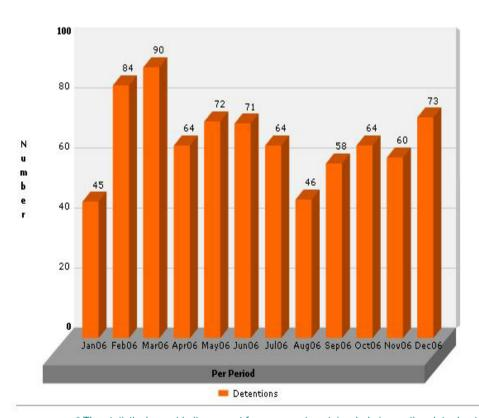
Number of Detentions

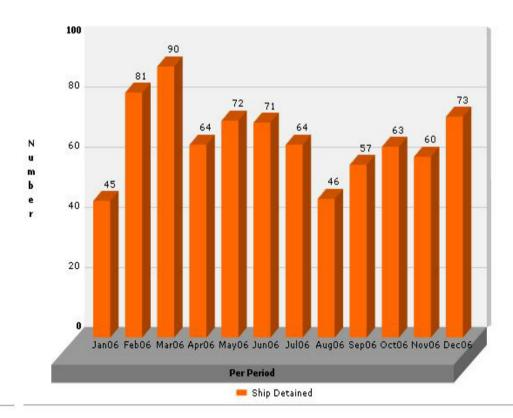
Total: 791

Number of Ship Detained

Total: 786

For 2006





^{*} The statistical report in its present form may not contain whole inspection data due to non availability or innormation in the initial stages or innormation system.



MoU inspection %

MoU's effort / member Comparison

Number of inspections By percentage

Total: 4582

For 2006

Inspection: 4582

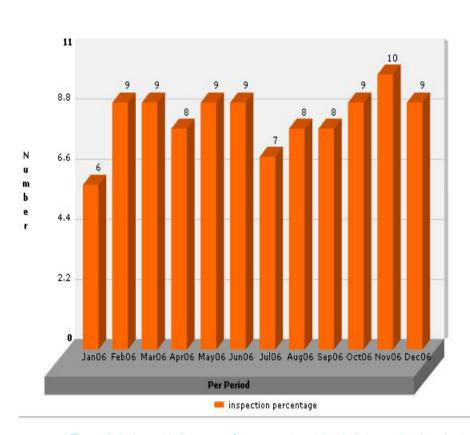
Detention: 791

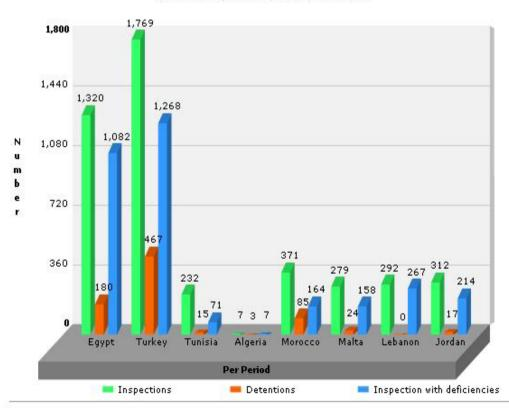
Deficiencies: 3231

For 2006

Number of inspections By Country: / For 2006

Number of Inspections, Detentions, Inspections with deficiencies

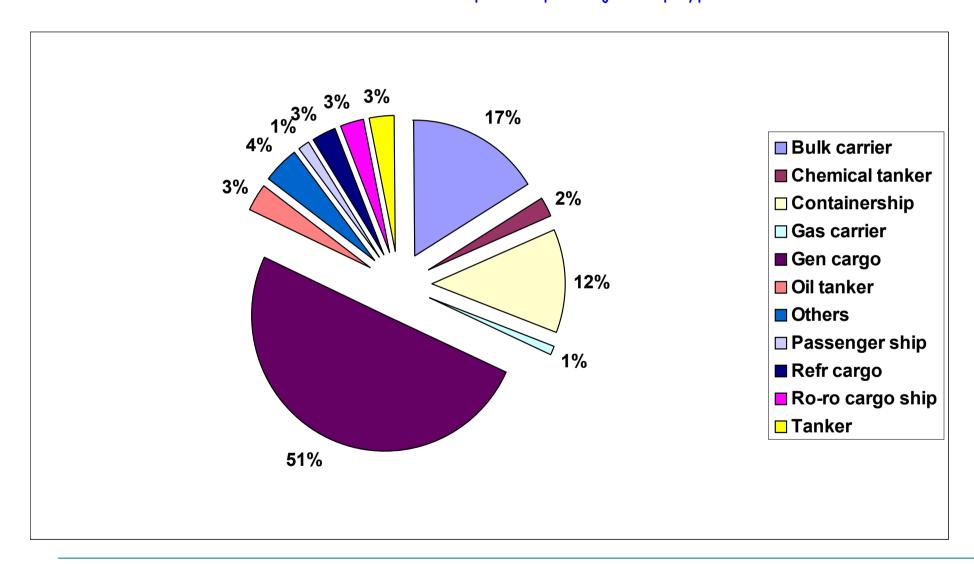




^{*} The statistical report in its present form may not contain whole inspection data due to non availability of information in the initial stages of information system.



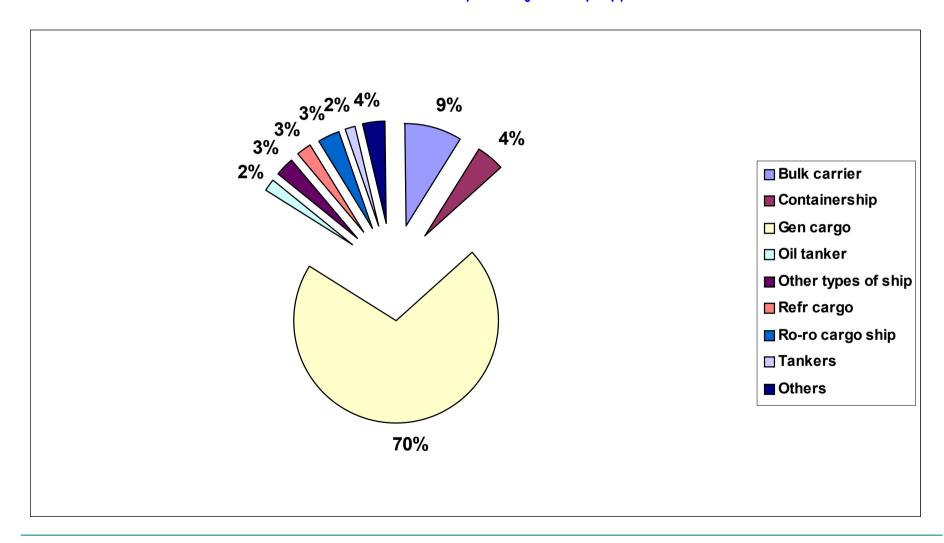
Number of Inspection per major Ship type



^{*} The statistical report in its present form may not contain whole inspection data due to non availability of information in the initial stages of information system.



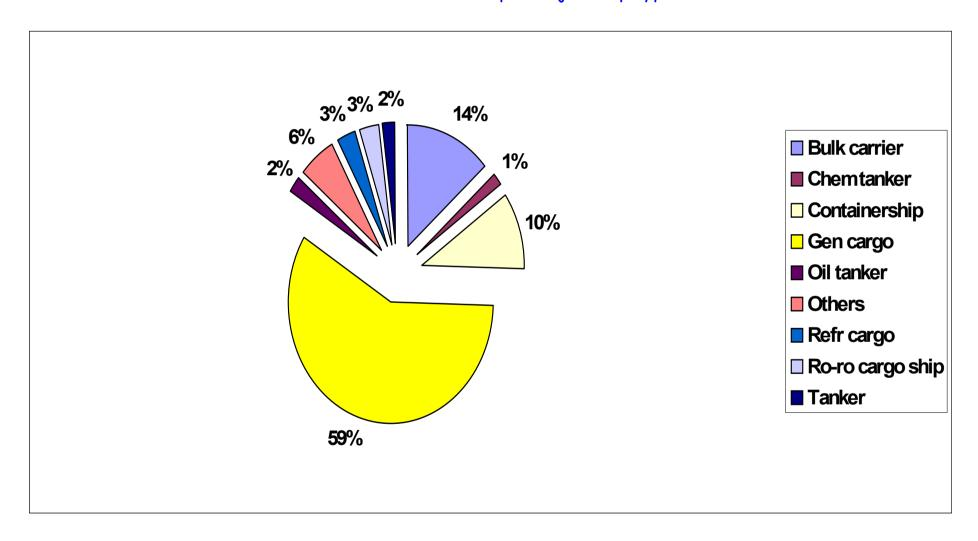
Number of detention per major Ship type



^{*} The statistical report in its present form may not contain whole inspection data due to non availability of information in the initial stages of information system.



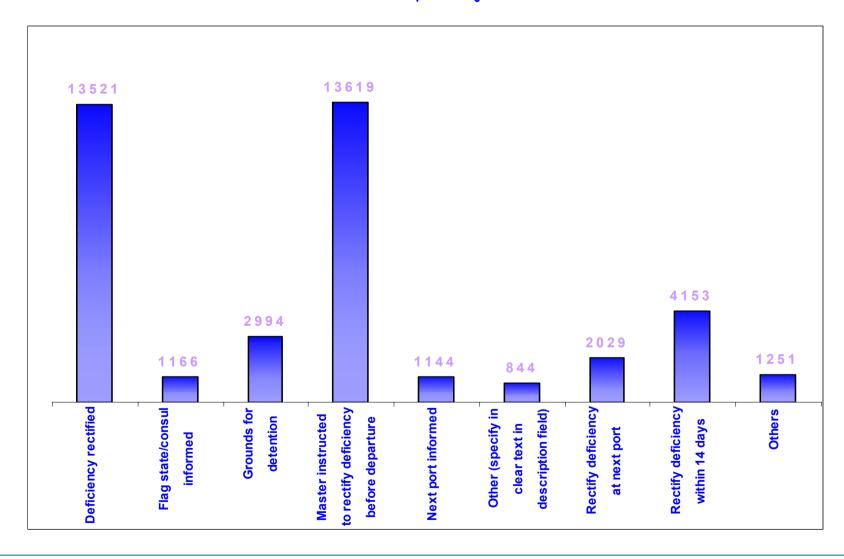
Number of deficiencies per major Ship type



^{*} The statistical report in its present form may not contain whole inspection data due to non availability of information in the initial stages of information system.



Number of deficiencies per major Action taken



^{*} The statistical report in its present form may not contain whole inspection data due to non availability of information in the initial stages of information system.



Statistics Summary Summary Inspection/Detention/inspection with deficiencies

Recapitulation of MOU member's inspections: For 2006

PSC State	Inspections	Inspections with deficiencies	Inspections without deficiencies	deficiencies-%	Detentions	Detention-%	Detentions withclass- related detainable deficiencies
Algeria	7	7	0	100%	3	42.86%	1
Cyprus	0	0	0	0.00%	0	0.00%	0
Egypt	1320	1082	238	81.97%	180	13.64%	10
Israel	0	0	0	0.00%	0	0.00%	0
Jordan	312	214	98	68.59%	17	5.45%	9
Lebanon	292	267	25	91,44%	0	0%	0
Malta	279	158	121	56,63%	24	8.6%	9
Morocco	371	164	207	44.2%	85	22.91%	1
Tunisia	232	71	161	30,6%	15	6.47%	3
Turkey	1769	1268	501	71.68%	467	26.4%	94
Total	4582	3231	1351		791		127

Except Cyprus and Israel: no Data input into MedEA system.

^{*} The statistical report in its present form may not contain whole inspection data due to non availability of information in the initial stages of information system.



Summary of nature of deficiencies

Summary of deficiencies: For 2006

MAJOR CATEGORIES OF DEFICIENCIES	CODE	NUMBER	9/0
Ship's certificates and documents	100	1574	6.63%
Certification and watchkeeping for seafarers	200	590	2.49%
Crew and accommodation (ILO 147)	300	403	1.7%
Food and catering (ILO 147)	400	158	0.67%
Working spaces (ILO 147)	500	410	1.73%
Life saving appliances	600	2170	9.15%
Fire safety measures	700	2924	12.32%
Accident prevention (ILO 147)	800	837	3.53%
Stability, structure and related equipment	900	2702	11.39%
Alarm signals	1000	211	0.89%
Carriage of cargo and dangerous goods	1100	131	0.55%
Load lines	1200	1030	4.34%
Mooring arrangements (ILO 147)	1300	199	0.84%
Propulsion and auxiliary machinery	1400	1761	7.42%
Safety of navigation	1500	4723	19.91%
Radio communications	1600	965	4.07%
MARPOL- annex 1	1700	1342	5.66%
Oil, chemical tankers and gas carriers	1800	18	0.08%
MARPOL- ANNEX II	1900	21	0.09%
SOLAS related operational deficiencies	2000	599	2.52%
MARPOL related operational deficiencies	2100	133	0.56%
MARPOL - Annex III	2200	13	0.05%
MARPOL - Annex V	2300	285	1.2%
ISM related deficiencies	2500	334	1.41%
Bulk carriers- Additional safety measures	2600	14	0.06%
Maritime security	2700	146	0.62%
MARPOL Annex IV	2900	32	0.13%
MARPOL - Annexe VI	3000	0	0%
		23725	100%

^{*} The statistical report in its present form may not contain whole inspection data due to non availability of information in the initial stages of information system.



Summary of action taken

Summary of actions taken: For 2006

MAJOR ACIONS TAKEN	CODE	NUMBER	9/0
no action taken	0	2	0%
deficiency rectified	10	13521	33.2%
all deficiencies rectified	12	4	0.01%
rectify deficiency at next port	15	2029	4.98%
rectify deficiency within 14 days	16	4153	10.2%
master instructed to rectify deficiency before departure	17	13619	33.44%
rectify non-conformity within 3 months	18	242	0.59%
rectify major non-conformity before departure	19	15	0.04%
grounds for detention	30	2994	7.35%
ship allowed to sail after detention	35	4	0.01%
ship allowed to sail after follow-up detention	36	0	0%
next port informed	40	1144	2.81%
next port informed to re-detain	45	20	0.05%
flag state/consul informed	50	1166	2.86%
flag state consulted	55	6	0.01%
classification society informed	70	875	2,15%
temp. substitution of equipment	80	83	0.2%
investigation of contravention of discharge provision (MARPOL)	85	0	0%
letter of warning issued	95	0	0%
letter of warning withdrawn	96	0	0%
other (specify in clear text in description field)	99	844	2.07%
		40721	100%

^{*} The statistical report in its present form may not contain whole inspection data due to non availability of information in the initial stages of information system.



Summary of inspection, defeciences, and detentions per ship type

Type of ship	Inspection	Deficiencies	Detention
Bulk carrier	752	443	73
Chemical tanker	95	48	2
Combination carrier	19	13	6
Containership	567	332	34
Dredger/Cutter/Hopper	1	1	
Factory ship	1		
Gas carrier	44	13	2
General cargo/multi-purpose ship	2304	1894	558
Heavy load carrier	2	1	
High speed passenger craft	2	2	
Offshore service vessel	7	3	
Oil tanker	149	71	17
Other types of ship	124	81	21
Passenger ship	67	33	3
Refrigerated cargo carrier	140	99	21
Ro-ro cargo ship	125	92	26
Ro-ro passenger ship	44	38	15
Special purpose ship	2	2	
Tanker, not otherwise specified	137	65	13
Total			

^{*} The statistical report in its present form may not contain whole inspection data due to non availability of information in the initial stages of information system.



Summary of deficiencies per action taken

Nature of Action Taken	Number of deficiencies per major action taken
classification society informed	875
deficiency rectified	13521
flag state consulted	6
flag state/consul informed	1166
grounds for detention	2994
all deficiencies rectified	4
master instructed to rectify deficiency before departure	13619
next port informed	1144
next port informed to re-detain	20
no action taken	2
other (specify in clear text in description field)	844
rectify deficiency at next port	2029
rectify deficiency within 14 days	4153
rectify major non-conformity before departure	15
rectify non-conformity within 3 months	242
ship allowed to sail after detention	4
temp. substitution of equipment	83
Total	40721

^{*} The statistical report in its present form may not contain whole inspection data due to non availability of information in the initial stages of information system.



Detailed annual figures

Detention per MoU Member & per Flag State

Flag	Algeria	Cyprus	Egypt	Israel	Jordan	Lebanon	Malta	Morocco	Tunisia	Turkey	Total	Inspections	Individual ships
Afghanistan	х	Х	x	х	х	х	х	х	х	х	0	0	0
Albania	х	x	×	×	x	x	x	x	×	7	7	16	12
Algeria	х	x	×	×	x	x	x	x	×	2	2	9	8
American Samoa	х	х	×	x	x	х	x	Х	x	x	0	0	0
Angola	х	х	х	х	х	Х	x	Х	х	х	0	0	0
Antigua and Barbuda	х	х	×	x	х	х	x	11	1	12	24	205	173
Argentina	х	Х	×	X	х	Х	X	Х	X	х	0	0	0
Armenia	х	Х	×	X	х	Х	X	Х	X	х	0	0	0
Aruba	х	х	×	x	х	х	x	Х	x	x	0	0	0
Australia	х	Х	×	X	х	Х	X	Х	X	х	0	0	0
Austria	х	Х	×	X	х	Х	X	Х	X	х	0	0	0
Azerbaijan	х	X	2	×	х	X	X	Х	x	х	2	16	14
Bahamas	х	Х	×	X	1	Х	1	3	X	5	10	144	119
Bahrain	х	X	x	X	х	X	Х	Х	X	Х	0	2	2
Bangladesh	х	X	1	×	1	X	X	Х	x	х	2	3	3
Barbados	х	X	x	X	х	X	Х	1	X	Х	1	8	7
Belarus	х	X	x	X	х	X	Х	Х	X	Х	0	0	0
Belgium	х	X	x	X	х	X	Х	1	X	Х	1	6	4
Belize	х	X	×	×	1	X	X	1	X	4	6	30	28
Benin	х	×	×	×	х	X	X	Х	X	X	0	0	0
Bolivia	х	Х	3	Х	х	Х	Х	Х	Х	2	5	7	6
Bosnia and Herzegovina	х	×	×	×	х	X	X	Х	Х	х	0	0	0
Brazil	х	Х	X	X	×	Х	x	Х	X	x	0	0	0

^{*} The statistical report in its present form may not contain whole inspection data due to non availability of information in the initial stages of information system.



Flag	Algeria	Cyprus	Egypt	Israel	Jordan	Lebanon	Malta	Morocco	Tunisia	Turkey	Total	Inspections	Individual ships
Brunei Darussalam	х	×	×	×	х	х	×	х	х	х	0	0	0
Bulgaria	Х	х	х	х	х	х	x	х	х	5	5	45	31
Cambodia	х	х	12	х	1	х	×	2	х	46	61	175	117
Cameroon	Х	х	х	х	х	х	x	х	х	х	0	0	0
Canada	х	х	х	x	х	х	×	х	х	×	0	0	0
Cape Verde	Х	х	х	х	х	х	x	х	х	х	0	0	0
Cayman Islands	х	х	х	х	х	х	x	х	х	1	1	16	14
Channel Islands	Х	х	х	х	х	х	x	х	х	х	0	0	0
Chile	х	х	х	х	х	х	x	х	х	х	0	0	0
China, Peopole's Rep. Of	х	х	1	х	х	х	x	х	х	1	2	142	121
Colombia	х	х	х	х	х	х	×	х	х	1	1	1	1
Comoros	х	х	7	х	х	х	1	х	1	27	36	119	78
Congo	х	х	х	х	х	х	×	х	х	х	0	0	0
Congo (Democratic Republic)	х	х	х	х	х	х	×	х	х	х	0	0	0
Cook Islands	х	х	х	х	х	х	x	х	х	х	0	0	0
Costa Rica	х	х	х	х	х	х	x	х	х	х	0	0	0
Cote d'Ivoire	х	х	х	х	х	х	×	х	х	х	0	0	0
Croatia	х	х	х	х	х	х	1	х	х	х	1	9	7
Cuba	х	х	х	х	х	х	x	х	х	х	0	0	0
Cyprus	х	x	x	×	х	X	×	4	х	х	4	74	65
Czech Republic	х	х	х	х	х	х	x	х	х	х	0	0	0
Czechoslovakia	х	х	х	х	х	х	x	х	х	х	0	0	0
Denmark	х	x	x	×	х	X	×	1	х	6	7	17	17
Djibouti	х	х	х	х	х	х	x	х	х	х	0	0	0
Dominica	х	х	1	х	х	х	×	1	х	х	2	5	4
Dominican Republic	х	х	1	×	x	х	Х	х	х	х	1	3	3
Ecuador	х	х	х	х	х	х	×	х	х	х	0	0	0

^{*} The statistical report in its present form may not contain whole inspection data due to non availability of information in the initial stages of information system.



Flag	Algeria	Cyprus	Egypt	Israel	Jordan	Lebanon	Malta	Morocco	Tunisia	Turkey	Total	Inspections	Individual ships
Egypt	х	х	х	×	х	х	×	х	х	3	3	21	17
El Salvador	х	х	х	х	х	х	x	х	х	х	0	0	0
Equatorial Guinea	х	х	х	х	х	х	×	х	х	х	0	0	0
Eritrea	х	х	х	х	х	х	x	х	х	1	1	2	2
Estonia	х	х	х	x	х	х	×	х	х	х	0	0	0
Ethiopia	х	х	х	х	х	х	×	х	х	х	0	0	0
Faeroes (FAS)	х	х	х	х	х	х	x	х	х	х	0	0	0
Fiji	х	х	х	х	х	х	x	х	х	х	0	0	0
Finland	х	x	x	×	х	х	x	х	х	х	0	1	1
France	х	х	х	х	х	х	x	х	х	1	1	26	20
Gabon	х	х	х	х	х	х	x	х	х	х	0	0	0
Gambia	х	x	x	×	х	х	x	х	х	х	0	0	0
Georgia	х	х	16	х	1	х	1	3	1	33	55	206	139
German Democratic Republic	х	х	х	х	х	х	x	х	х	х	0	0	0
German Federal Rep. Of	х	х	х	х	х	х	x	х	х	х	0	0	0
Germany	х	х	х	х	1	х	x	х	х	1	2	40	32
Ghana	х	х	х	х	х	х	×	х	х	х	0	0	0
Greece	х	x	1	×	х	х	1	2	х	2	6	77	71
Green Land	х	х	х	х	х	х	x	х	х	х	0	0	0
Grenada	х	x	x	×	х	X	×	х	х	х	0	0	0
Guam	х	х	х	х	х	х	x	х	х	х	0	0	0
Guatemala	х	х	х	х	х	х	x	х	х	х	0	0	0
Guinea	х	x	x	×	х	X	×	х	х	х	0	0	0
Guinea-Bissau	х	х	х	х	х	х	x	х	х	х	0	0	0
Guyana	х	х	х	х	х	х	×	х	х	х	0	0	0
Haiti	х	х	х	×	х	х	×	х	х	х	0	0	0
Honduras	х	x	7	×	х	х	x	х	х	х	7	9	6

^{*} The statistical report in its present form may not contain whole inspection data due to non availability of information in the initial stages of information system.



Flag	Algeria	Cyprus	Egypt	Israel	Jordan	Lebanon	Malta	Morocco	Tunisia	Turkey	Total	Inspections	Individual ships
Hungary	х	x	x	x	х	х	x	х	x	x	0	0	0
Iceland	х	х	х	х	х	х	х	х	х	х	0	0	0
India	х	x	×	×	х	x	×	х	x	x	0	7	7
Indonesia	х	х	х	х	х	х	х	х	х	х	0	0	0
Iran (Islamic Republic of)	х	х	x	х	х	х	1	х	х	1	2	28	23
Iraq	х	х	х	х	х	х	х	х	х	х	0	0	0
Ireland	х	х	х	х	х	х	х	х	х	х	0	0	0
Israel	х	х	х	х	х	х	х	х	х	1	1	4	4
Italy	х	х	1	х	х	х	5	3	х	4	13	126	99
Jamaica	х	х	х	х	х	х	х	х	х	х	0	1	1
Japan	х	х	х	х	х	х	х	х	х	х	0	5	3
Jordan	х	х	7	х	х	х	х	х	х	х	7	14	8
Kazakhstan	х	х	х	х	х	х	х	х	х	х	0	0	0
Kenya	х	х	х	х	х	х	х	х	х	х	0	0	0
Kiribati	х	х	х	х	х	х	х	х	х	х	0	0	0
Korea, Democratic People's Rep.	х	х	27	х	1	х	1	3	3	24	59	198	120
Korea, Republic of	х	х	x	х	х	х	x	х	х	1	1	15	13
Kuwait	х	х	x	х	х	х	x	х	х	Х	0	0	0
Kyrgyzstan	х	х	x	х	х	х	x	х	х	Х	0	0	0
Laos People's Democratic Republic	х	x	x	x	х	х	x	х	x	X	0	0	0
Latvia	х	х	х	х	х	х	х	х	х	х	0	0	0
Lebanon	х	х	2	х	х	х	х	х	1	х	3	24	16
Liberia	х	×	1	×	х	×	1	1	x	9	12	212	172
Libyan Arab Jamahiriya	х	х	2	х	х	х	1	2	х	5	10	19	10
Liechtenstein	х	х	×	х	х	х	×	х	х	х	0	0	0
Lithuania	х	х	х	×	х	×	Х	х	х	2	2	14	11
Luxembourg	х	х	×	х	х	х	×	х	х	1	1	3	3

^{*} The statistical report in its present form may not contain whole inspection data due to non availability of information in the initial stages of information system.



Flag	Algeria	Cyprus	Egypt	Israel	Jordan	Lebanon	Malta	Morocco	Tunisia	Turkey	Total	Inspections	Individual ships
Madagascar	х	X	x	x	х	х	x	Х	x	x	0	0	0
Malawi	х	х	х	х	х	х	x	Х	х	х	0	0	0
Malaysia	x	x	1	×	х	x	x	х	x	x	1	8	7
Maldives	х	х	х	х	х	х	x	Х	х	х	0	0	0
Mali	х	Х	х	х	х	х	×	Х	X	х	0	0	0
Malta	х	х	1	х	1	х	x	3	х	29	34	325	267
Marshall Islands	х	х	х	х	х	х	2	2	х	9	13	110	84
Mauritania	х	X	х	х	х	х	X	Х	X	X	0	0	0
Mauritius	x	x	x	×	х	x	x	х	x	x	0	0	0
Mayotte	х	х	х	х	х	х	x	Х	х	х	0	0	0
Mexico	х	х	х	х	х	х	x	Х	х	х	0	0	0
Micronesia (Fed. States of)	х	х	х	х	х	х	x	Х	х	х	0	0	0
Moldova, Rep. of	х	х	х	х	х	х	x	Х	х	5	5	8	5
Monaco	х	Х	х	х	х	х	×	Х	X	х	0	0	0
Mongolia	х	Х	1	х	х	х	×	Х	X	2	3	9	6
Morocco	х	X	х	х	х	х	X	Х	X	X	0	2	2
Mozambique	х	X	х	x	х	х	×	Х	×	x	0	0	0
Myanmar	х	X	х	х	х	х	X	Х	X	X	0	0	0
Namibia	х	X	х	х	х	х	X	Х	X	1	1	1	1
Nauru	х	X	х	x	х	х	x	Х	x	х	0	0	0
Netherlands	х	Х	2	х	1	х	×	Х	X	15	18	123	106
New Caledonia	х	х	х	х	х	х	x	Х	х	х	0	0	0
New Zealand	×	x	×	×	x	x	×	х	×	x	0	0	0
Nicaragua	х	Х	×	×	×	×	Х	х	х	×	0	0	0
Niger	х	X	х	х	х	х	×	Х	Х	x	0	0	0
Nigeria	х	х	×	×	х	x	Х	х	х	x	0	0	0
Northern Mariana Islands	х	X	х	х	х	х	×	Х	Х	x	0	0	0

^{*} The statistical report in its present form may not contain whole inspection data due to non availability of information in the initial stages of information system.



Flag	Algeria	Cyprus	Egypt	Israel	Jordan	Lebanon	Malta	Morocco	Tunisia	Turkey	Total	Inspections	Individual ships
Norway	х	X	2	x	х	х	1	1	x	1	5	42	38
Oman	х	Х	×	х	х	х	х	х	х	х	0	0	0
Pacific IS., U.S. Trust Territory	х	x	×	×	х	x	×	х	x	х	0	0	0
Pakistan	х	Х	1	х	х	х	х	х	х	1	2	3	3
Palau	х	X	X	x	х	х	x	х	х	х	0	0	0
Panama	1	Х	32	х	5	х	4	13	3	65	123	613	503
Papua New Guinea	х	X	X	x	х	х	x	х	х	х	0	0	0
Paraguay	х	X	X	x	х	х	x	х	х	х	0	0	0
Peru	х	х	x	х	х	х	х	х	х	х	0	0	0
Philippines	х	X	X	x	х	х	x	х	х	х	0	13	12
Poland	х	X	X	x	х	х	x	х	х	х	0	1	1
Portugal	х	Х	×	х	х	х	х	х	х	1	1	9	7
Puerto Rico	х	X	X	x	х	х	x	х	х	х	0	0	0
Qatar	х	X	X	x	х	х	x	х	х	х	0	2	2
Register Withdrawn	х	X	X	x	х	х	x	х	х	х	0	0	0
Reunion	х	X	×	×	х	х	x	х	x	×	0	0	0
Romania	х	X	×	×	х	х	x	х	х	2	2	9	9
Russian Federation	х	Х	×	х	х	х	х	2	х	38	40	227	204
Saint Lucia	х	Х	×	х	х	х	х	х	х	х	0	0	0
Saint Vincent (British)	х	X	1	x	х	x	×	х	x	x	1	4	3
Saint Vincent and the Grenadines	х	Х	4	х	х	х	3	8	2	22	39	179	138
Samoa	х	X	X	x	х	х	x	х	х	х	0	0	0
Sao Tome and Principe	X	X	2	x	х	х	x	х	X	х	2	2	1
Saudi Arabia	х	Х	1	Х	х	х	Х	х	х	х	1	13	10
Senegal	х	Х	х	Х	х	х	Х	х	х	х	0	0	0
Serbia & Nontenegro	х	Х	х	х	х	х	Х	х	х	х	0	0	0
Serbia and Montenegro	х	X	X	x	х	х	Х	х	Х	×	0	0	0

^{*} The statistical report in its present form may not contain whole inspection data due to non availability of information in the initial stages of information system.



Flag	Algeria	Cyprus	Egypt	Israel	Jordan	Lebanon	Malta	Morocco	Tunisia	Turkey	Total	Inspections	Individual ships
Seychelles	х	X	x	x	х	х	x	х	x	x	0	1	1
Sierra Leone	х	х	8	х	х	х	х	х	х	6	14	40	26
Singapore	x	х	×	×	х	x	×	x	x	x	0	40	33
Slovakia	х	х	х	х	х	х	х	3	1	6	10	43	29
Slovenia	х	Х	×	х	х	х	х	х	X	х	0	0	0
Solomon Islands	х	х	х	х	х	х	х	х	х	х	0	0	0
Somalia	х	х	х	х	х	х	х	х	х	х	0	0	0
South Africa	х	х	х	х	х	х	х	х	х	х	0	0	0
Spain	x	х	×	×	х	x	×	1	x	x	1	12	12
Sri Lanka	х	х	х	х	х	х	х	х	х	х	0	0	0
Sudan	х	х	х	х	х	х	х	х	х	х	0	0	0
Suriname	х	х	х	х	х	х	х	х	х	х	0	0	0
Sweden	х	х	х	х	х	х	х	х	х	х	0	1	1
Switzerland	х	Х	×	х	х	х	х	1	X	х	1	7	6
Syrian Arab Republic	х	Х	23	х	1	х	х	2	1	14	41	151	87
Tajikistan	х	X	x	х	х	х	x	х	X	Х	0	0	0
Thailand	х	X	2	х	х	х	x	х	X	Х	2	46	39
Togo	х	X	x	х	х	х	x	х	X	Х	0	0	0
Tonga	х	X	x	х	х	х	x	х	X	Х	0	3	1
Trinidad and Tobago	х	X	x	x	х	х	x	х	x	X	0	0	0
Tunisia	х	Х	×	х	х	х	х	х	X	х	0	1	1
Turkey	2	х	3	х	х	х	х	9	1	х	15	155	124
Turkmenistan	×	x	×	×	x	x	×	x	×	x	0	0	0
Turks and Caicos Islands	х	х	х	х	х	х	х	х	х	х	0	0	0
Tuvalu	х	х	×	х	х	х	×	х	Х	х	0	1	1
U.S.S.R	х	х	×	×	х	x	Х	x	х	x	0	0	0
Uganda	x	х	×	×	х	x	×	x	x	x	0	0	0

^{*} The statistical report in its present form may not contain whole inspection data due to non availability of information in the initial stages of information system.



Flag	Algeria	Cyprus	Egypt	Israel	Jordan	Lebanon	Malta	Morocco	Tunisia	Turkey	Total	Inspections	Individual ships
Ukraine	х	х	1	×	x	×	×	1	х	26	28	118	102
United Arab Emirates (UAE)	х	Х	х	х	1	х	×	Х	Х	1	2	3	3
United Kingdom	х	Х	3	х	1	х	×	Х	Х	13	17	130	102
United Republic of Tanzania	х	X	х	x	х	х	x	X	X	х	0	1	1
United States of America	x	X	х	×	х	х	×	X	х	1	1	14	11
Uruguay	х	X	х	x	х	х	x	X	X	х	0	0	0
Uzbekistan	х	X	х	x	х	х	x	X	X	х	0	0	0
Vanuatu	x	×	х	×	х	x	×	X	×	1	1	7	6
Venezuela	X	X	х	X	х	х	×	X	Х	X	0	0	0
Viet Nam	X	X	x	×	х	X	×	X	×	×	0	1	1
Wallis & Futuna Islands	×	×	х	×	X	x	×	X	X	×	0	0	0
Yemen Arab Republic	X	X	x	×	х	X	×	X	×	×	0	0	0
Yemen Democratic Republic	X	X	x	×	х	X	×	X	×	×	0	0	0
Yemen Republic Of.	x	×	х	×	х	x	×	X	×	x	0	0	0
Zair	Х	X	х	×	х	х	×	X	Х	x	0	0	0
Zimbabwe	Х	X	х	×	х	х	×	X	X	×	0	0	0
Total	3	0	180	0	17	0	24	85	15	467	791	4582	3608

^{*} The statistical report in its present form may not contain whole inspection data due to non availability of information in the initial stages of information system.



Detail inspection/detention/ % per Flag State

Flag State	Inspections	Detentions	Inspections with deficiencies	Detention-%	Inspection-% with deficiencies
Afghanistan	0	0	0	0.00%	0.00%
Albania	16	7	11	43.75%	68.75%
Algeria	9	2	7	22.22%	77.78%
American Samoa	0	0	0	0.00%	0.00%
Angola	0	0	0	0.00%	0.00%
Antigua and Barbuda	205	24	122	11.71%	59.51%
Argentina	0	0	0	0.00%	0.00%
Armenia	0	0	0	0.00%	0.00%
Aruba	0	0	0	0.00%	0.00%
Australia	0	0	0	0.00%	0.00%
Austria	0	0	0	0.00%	0.00%
Azerbaijan	16	2	15	12.5%	93.75%
Bahamas	144	10	71	6.94%	49.31%
Bahrain	2	0	1	0	0,5
Bangladesh	3	2	3	66.67%	1
Barbados	8	1	5	12.5%	62.5%
Belarus	0	0	0	0.00%	0.00%
Belgium	6	1	3	16.67%	0,5
Belize	30	6	26	0,2	86.67%
Benin	0	0	0	0.00%	0.00%
Bolivia	7	5	7	71.43%	1
Bosnia and Herzegovina	0	0	0	0.00%	0.00%
Brazil	0	0	0	0.00%	0.00%
Brunei Darussalam	0	0	0	0.00%	0.00%
Bulgaria	45	5	27	11.11%	0,6
Cambodia	175	61	161	34.86%	0,92

^{*} The statistical report in its present form may not contain whole inspection data due to non availability of information in the initial stages of information system.



Flag State	Inspections	Detentions	Inspections with deficiencies	Detention-%	Inspection-% with deficiencies
Cameroon	0	0	0	0.00%	0.00%
Canada	0	0	0	0.00%	0.00%
Cape Verde	0	0	0	0.00%	0.00%
Cayman Islands	16	1	13	6.25%	81.25%
Channel Islands	0	0	0	0.00%	0.00%
Chile	0	0	0	0.00%	0.00%
China, Peopole's Rep. Of	142	2	68	1.41%	47.89%
Colombia	1	1	1	1	1
Comoros	119	36	113	30.25%	94.96%
Congo	0	0	0	0.00%	0.00%
Congo (Democratic Republic)	0	0	0	0.00%	0.00%
Cook Islands	0	0	0	0.00%	0.00%
Costa Rica	0	0	0	0.00%	0.00%
Cote d'Ivoire	0	0	0	0.00%	0.00%
Croatia	9	1	6	11.11%	66.67%
Cuba	0	0	0	0.00%	0.00%
Cyprus	74	4	38	5.41%	51.35%
Czech Republic	0	0	0	0.00%	0.00%
Czechoslovakia	0	0	0	0.00%	0.00%
Denmark	17	7	13	41.18%	76.47%
Djibouti	0	0	0	0.00%	0.00%
Dominica	5	2	5	0,4	1
Dominican Republic	3	1	3	33.33%	1
Ecuador	0	0	0	0.00%	0.00%
Egypt	21	3	19	14.29%	90.48%
El Salvador	0	0	0	0.00%	0.00%
Equatorial Guinea	0	0	0	0.00%	0.00%

^{*} The statistical report in its present form may not contain whole inspection data due to non availability of information in the initial stages of information system.



Flag State	Inspections	Detentions	Inspections with deficiencies	Detention-%	Inspection-% with deficiencies
Eritrea	2	1	2	0,5	1
Estonia	0	0	0	0.00%	0.00%
Ethiopia	0	0	0	0.00%	0.00%
Faeroes (FAS)	0	0	0	0.00%	0.00%
Fiji	0	0	0	0.00%	0.00%
Finland	1	0	1	0	1
France	26	1	13	3.85%	0,5
Gabon	0	0	0	0.00%	0.00%
Gambia	0	0	0	0.00%	0.00%
Georgia	206	55	198	26.7%	96.12%
German Democratic Republic	0	0	0	0.00%	0.00%
German Federal Rep. Of	0	0	0	0.00%	0.00%
Germany	40	2	23	0,05	57.5%
Ghana	0	0	0	0.00%	0.00%
Greece	77	6	36	7.79%	46.75%
Green Land	0	0	0	0.00%	0.00%
Grenada	0	0	0	0.00%	0.00%
Guam	0	0	0	0.00%	0.00%
Guatemala	0	0	0	0.00%	0.00%
Guinea	0	0	0	0.00%	0.00%
Guinea-Bissau	0	0	0	0.00%	0.00%
Guyana	0	0	0	0.00%	0.00%
Haiti	0	0	0	0.00%	0.00%
Honduras	9	7	9	77.78%	1
Hungary	0	0	0	0.00%	0.00%
Iceland	0	0	0	0.00%	0.00%
India	7	0	4	0	57.14%

^{*} The statistical report in its present form may not contain whole inspection data due to non availability of information in the initial stages of information system.



Flag State	Inspections	Detentions	Inspections with deficiencies	Detention-%	Inspection-% with deficiencies
Indonesia	0	0	0	0.00%	0.00%
Iran (Islamic Republic of)	28	2	10	7.14%	35.71%
Iraq	0	0	0	0.00%	0.00%
Ireland	0	0	0	0.00%	0.00%
Israel	4	1	3	0,25	0,75
Italy	126	13	61	10.32%	48.41%
Jamaica	1	0	0	0	0
Japan	5	0	5	0	1
Jordan	14	7	12	0,5	85.71%
Kazakhstan	0	0	0	0.00%	0.00%
Kenya	0	0	0	0.00%	0.00%
Kiribati	0	0	0	0.00%	0.00%
Korea, Democratic People's Rep.	198	59	192	29.8%	96.97%
Korea, Republic of	15	1	11	6.67%	73.33%
Kuwait	0	0	0	0.00%	0.00%
Kyrgyzstan	0	0	0	0.00%	0.00%
Laos People's Democratic Republic	0	0	0	0.00%	0.00%
Latvia	0	0	0	0.00%	0.00%
Lebanon	24	3	20	12.5%	83.33%
Liberia	212	12	113	5.66%	53.3%
Libyan Arab Jamahiriya	19	10	19	52.63%	1
Liechtenstein	0	0	0	0.00%	0.00%
Lithuania	14	2	7	14.29%	0,5
Luxembourg	3	1	1	33.33%	33.33%
Madagascar	0	0	0	0.00%	0.00%
Malawi	0	0	0	0.00%	0.00%
Malaysia	8	1	4	12.5%	0,5

^{*} The statistical report in its present form may not contain whole inspection data due to non availability of information in the initial stages of information system.



Flag State	Inspections	Detentions	Inspections with deficiencies	Detention-%	Inspection-% with deficiencies
Maldives	0	0	0	0.00%	0.00%
Mali	0	0	0	0.00%	0.00%
Malta	325	34	198	10.46%	60.92%
Marshall Islands	110	13	57	11.82%	51.82%
Mauritania	0	0	0	0.00%	0.00%
Mauritius	0	0	0	0.00%	0.00%
Mayotte	0	0	0	0.00%	0.00%
Mexico	0	0	0	0.00%	0.00%
Micronesia (Fed. States of)	0	0	0	0.00%	0.00%
Moldova, Rep. of	8	5	8	62.5%	1
Monaco	0	0	0	0.00%	0.00%
Mongolia	9	3	9	33.33%	1
Morocco	2	0	2	0	1
Mozambique	0	0	0	0.00%	0.00%
Myanmar	0	0	0	0.00%	0.00%
Namibia	1	1	1	1	1
Nauru	0	0	0	0.00%	0.00%
Netherlands	123	18	75	14.63%	60.98%
New Caledonia	0	0	0	0.00%	0.00%
New Zealand	0	0	0	0.00%	0.00%
Nicaragua	0	0	0	0.00%	0.00%
Niger	0	0	0	0.00%	0.00%
Nigeria	0	0	0	0.00%	0.00%
Northern Mariana Islands	0	0	0	0.00%	0.00%
Norway	42	5	25	11.9%	59.52%
Oman	0	0	0	0.00%	0.00%
Pacific IS., U.S. Trust Territory	0	0	0	0.00%	0.00%

^{*} The statistical report in its present form may not contain whole inspection data due to non availability of information in the initial stages of information system.



Flag State	Inspections	Detentions	Inspections with deficiencies	Detention-%	Inspection-% with deficiencies
Pakistan	3	2	3	66.67%	1
Palau	0	0	0	0.00%	0.00%
Panama	613	123	430	20.07%	70.15%
Papua New Guinea	0	0	0	0.00%	0.00%
Paraguay	0	0	0	0.00%	0.00%
Peru	0	0	0	0.00%	0.00%
Philippines	13	0	8	0	61.54%
Poland	1	0	0	0	0
Portugal	9	1	7	11.11%	77.78%
Puerto Rico	0	0	0	0.00%	0.00%
Qatar	2	0	0	0	0
Register Withdrawn	0	0	0	0.00%	0.00%
Reunion	0	0	0	0.00%	0.00%
Romania	9	2	7	22.22%	77.78%
Russian Federation	227	40	181	17.62%	79.74%
Saint Lucia	0	0	0	0.00%	0.00%
Saint Vincent (British)	4	1	2	0,25	0,5
Saint Vincent and the Grenadines	179	39	151	21.79%	84.36%
Samoa	0	0	0	0.00%	0.00%
Sao Tome and Principe	2	2	2	1	1
Saudi Arabia	13	1	5	7.69%	38.46%
Senegal	0	0	0	0.00%	0.00%
Serbia & Nontenegro	0	0	0	0.00%	0.00%
Serbia and Montenegro	0	0	0	0.00%	0.00%
Seychelles	1	0	0	0	0
Sierra Leone	40	14	38	0,35	0,95
Singapore	40	0	20	0	0,5

^{*} The statistical report in its present form may not contain whole inspection data due to non availability of information in the initial stages of information system.



Flag State	Inspections	Detentions	Inspections with deficiencies	Detention-%	Inspection-% with deficiencies
Slovakia	43	10	33	23.26%	76.74%
Slovenia	0	0	0	0.00%	0.00%
Solomon Islands	0	0	0	0.00%	0.00%
Somalia	0	0	0	0.00%	0.00%
South Africa	0	0	0	0.00%	0.00%
Spain	12	1	2	8.33%	16.67%
Sri Lanka	0	0	0	0.00%	0.00%
Sudan	0	0	0	0.00%	0.00%
Suriname	0	0	0	0.00%	0.00%
Sweden	1	0	1	0	1
Switzerland	7	1	3	14.29%	42.86%
Syrian Arab Republic	151	41	147	27.15%	97.35%
Tajikistan	0	0	0	0.00%	0.00%
Thailand	46	2	33	4.35%	71.74%
Togo	0	0	0	0.00%	0.00%
Tonga	3	0	3	0	1
Trinidad and Tobago	0	0	0	0.00%	0.00%
Tunisia	1	0	1	0	1
Turkey	155	15	90	9.68%	58.06%
Turkmenistan	0	0	0	0.00%	0.00%
Turks and Caicos Islands	0	0	0	0.00%	0.00%
Tuvalu	1	0	0	0	0
U.S.S.R	0	0	0	0.00%	0.00%
Uganda	0	0	0	0.00%	0.00%
Ukraine	118	28	105	23.73%	88.98%
United Arab Emirates (UAE)	3	2	3	66.67%	1
United Kingdom	130	17	80	13.08%	61.54%

^{*} The statistical report in its present form may not contain whole inspection data due to non availability of information in the initial stages of information system.



Flag State	Inspections	Detentions	Inspections with deficiencies	Detention-%	Inspection-% with deficiencies
United Republic of Tanzania	1	0	1	0	1
United States of America	14	1	12	7.14%	85.71%
Uruguay	0	0	0	0.00%	0.00%
Uzbekistan	0	0	0	0.00%	0.00%
Vanuatu	7	1	5	14.29%	71.43%
Venezuela	0	0	0	0.00%	0.00%
Viet Nam	1	0	1	0	1
Wallis & Futuna Islands	0	0	0	0.00%	0.00%
Yemen Arab Republic	0	0	0	0.00%	0.00%
Yemen Democratic Republic	0	0	0	0.00%	0.00%
Yemen Republic Of.	0	0	0	0.00%	0.00%
Zair	0	0	0	0.00%	0.00%
Zimbabwe	0	0	0	0.00%	0.00%
Total	4582	791	3231		

^{*} The statistical report in its present form may not contain whole inspection data due to non availability of information in the initial stages of information system.



MoU Member states Focal Point

Algeria



Cyprus



Egypt



Israel



MR. REZAL ABDELKRIM

Directeur De la Marine Marchande - Direction De La Marine Marchande - Ministere De Transpor

1, chemin Ibn Badis EL MOUIZ -Alger. Algerie

Phone: +213 21929857 Fax: +213 21926096 E-mail:

rezal@ministere-transports.gov.dz

CAP ANDREAS CONSTANTINOU

Senior Surveyor of Ships

Kyllinis Str. Mesa Geitonia P.O.B. 56193 Cy-3305 Lemesos - Cyprus

Phone: +357 25848 100 - 273 Fax: +357 25848200

E-mail:

aconstantinou@dms.mcw.gov.cy

ADM. MOKHTAR AMMAR

Head of Maritime Sector, Ministry of Maritime Transport

Ministry of Maritime Transport - 4. Batalsa St. Alexandria Postal Code 21514

Phone: +203 4843631 Fax: +203 4842096

E-mail:

maritime_transport_affairs@yahoo.com ahmed_elfikky@gawab.com

CAPT. ELIEZER STERNBERG

Deputy Director Israeli Maritime Administration

15A Pal - Yam St. POB 806, Haifa 31999, Israel

Phone: +972 48632080 Fax: +972 48632118

E-mail:

techni@mot.gov.il Lahavas@mot.gov.il

Jordan



Lebanon



Malta



Morocco



ENG. AL MOUTASEM AL-SAKET

Director General- Jordan Maritime Authority

The Hashemite Kingdom of Jordan P.O.Box 171-Aqaba 77110 Jordan

+962 32015858 Phone: +962 32018049 Fax:

E-mail:

Jma_psc@wanadoo.jo



MR. ABDEL HAFIZ EL KAYSSI

General Director of Land & Maritime Transport

Ministry of Public Works & Transport Starco Bldg. 3rd Floor -Beirut - Lebanon

+9611 3716 44 - 45 Phone: +9611371647 Fax:

E-mail:

ministry@transportation.gov.lb



MR. L.C. VASSALLO

Malta Maritime Authority Maritime House Lascaris Wharf Valletta VIt 01 - Malta

Phone: +356 21250350 - 60 Fax: +356 21241460

E-mail:

lcvassallo@mma.gov.mt

MRS. NADIA LARAKI

The Director of Marchant Marine

Ministere de l'Equipement et du Transport - Direction de la Marine Marchande Casablanca-Royaume du Maroc

Phone: +212 7774822 - 25 +212 22273340 Fax:

E-mail:

admarine@iam.net.ma

Tunisia



Turkey



MR. KAREM MANSOUR

Director of Fleet and Maritime Navigation

Marine Marchande et des Ports - Batiment Administratif 2060 La Goulette - Tunisie

+216 71 73 7559 - 5300 Phone: +216 71735812 Fax:

E-mail:

dir.flotte-navigmaritime@ommp.nat.tn

DR.OZKAN POYRAZ

General Director, Under-Secretariat for Maritime Affairs

General Directorate for Maritime Transport Gasi Mustafa Kemal Bulvari. No.128-TANDOGANr. Ankara

Phone: +90 312 232 0516 +90 312 231 3306 Fax:

E-mail:

psc@denizcilik.gov.tr