



Mediterranean Memorandum of Understanding on Port State Control

Annual Report 2009

(2010)



FOREWORD

We are pleased to present the fifth issue of the Annual Report on Port State Control in the Mediterranean region which is published under the auspices of the Port State Control Committee of the Mediterranean MoU.

2009 was an active year for port State control in the Mediterranean region. The 10 members of the agreement have carried out 6,966 inspections. The number of detentions increased slightly from 629 in 2008 to 707 in 2009. In these 12 years the Mediterranean Memorandum has gained remarkable experience in eliminating substandard shipping.

International reports stating that more than 75% of all accidents and dangerous incidents can be attributed to the human factor. This has particularly will be taken into account for the elaboration of any new concept of the "inspection procedures".

The mutual co-operation with the International Maritime Organization, Paris MoU and Black sea MoU in the field of port State control should be mentioned. The benefit of this relationship is enormous. The IMO has participated in the meetings of the Med MoU on regular basis since 1998.

The Med MoU would like to record its appreciation to the European Commission for its support through the SAFEMED II project and to Rempec its implementation body and appreciation also goes to other MOUs.



Chairman

Port State Control Committee



Secretariat

Med MoU Secretary



CONTENTS

OVERVIEW

General introduction	4
The Port State Control Committee	5
Med MoU Information Center	6
Co-operation With Other Regional Port State Control Agreements	6
Co-operation With Paris MoU	7
COOPERATION WITH TOKYO MOU	7
Annual Statistics Report 2009	8

STATISTICAL ANNEXES

Contribution of Mediterranean MoU Members to Inspections / Detentions in Year 2004-2009	10
Number of inspections	10
Number of detentions	11
detentions in % of inspections	11
MoU inspections for year 2009	12
Annual Figure	12
Number of monthly Inspection, Detention and Inspection with deficiencies	12
Statistics Summary 2009	13
Summary Inspection/Detention/inspection with deficiencies	13
Number of Inspections, Detentions and Inspections with deficiencies per member state	14
Number and % of inspection, deficiencies and detention per ship's type	15
Number and % of nature of deficiencies	16
Number and % of inspection, detention and detention's percentage per major Classification Society	17
Detailed annual figures 2009	18
Detail inspection/detention/ % per Flag Administration	18
Nature of deficiency number detailed by Flag Administration	22
Med MoU Secretariat and CIMED Contact details	26
MoU Member states Focal Points	27



OVERVIEW

General introduction:

This Annual Report is published under the auspices of the Med MoU committee on PSC. This annual report is the fifth issue and covers port State control activities and developments in the year 2009.

In accordance with the provisions of the Memorandum, the Authorities which have signed and formally accepted the Memorandum or which have been accepted with unanimous consent of the port State control committee would become full members currently; the Memorandum has 10 full members namely: Algeria, Cyprus, Egypt, Israel, Jordan, Lebanon, Malta, Morocco, Tunisia and Turkey.

The Port State Control Committee established for Monitoring and controls the implementation and on-going operation of the Memorandum.

The Committee consists of representatives of the member Authorities and also observers from the maritime Authorities and the inter-governmental organizations which have been granted observer status by the committee, namely: International Maritime Organization (IMO), International Labour Organization (ILO), Paris MoU, the Black Sea MoU and Abuja MoU. The Secretariat of the Memorandum is located in Alexandria, Egypt and its Information Centre in Casablanca, Morocco.

For the purpose of the Memorandum, the following instruments are the basis for Port State Control activities in the region:

- * The International Convention on Load Lines, 1966;
- * The International Convention for the Safety of Life at Sea, 1974 (SOLAS 74);
- * The Protocol of 1978 relating to the International Convention for the Safety of Life at Sea, 1974;
- * The International Convention for the Prevention of Pollution from Ships, 1973, as modified by the Protocol of 1978 relating thereto (MARPOL 73/78);
- * The International Convention on Standards of Training, Certification and Watch keeping for Seafarers, 1978 (STCW 78) as amended;
- * The Convention on the International Regulations for Preventing Collisions at Sea, 1972;
- * The Merchant Shipping (Minimum Standards) Convention, 1976 (ILO Convention No. 147);



THE PORT STATE CONTROL COMMITTEE

The Eleventh Committee Meeting was held in Valleta, Malta from 9 to 11 November 2009. The meeting was hosted by Malta Maritime Authority. The meeting was attended by the representatives of the member Authorities of Cyprus, Egypt, Israel, Jordan, Malta, Morocco, Tunisia, Turkey and observers from IMO, EC (represented by REMPEC), Paris MoU, Black Sea MoU (represented by Turkey delegation), Riyadh MoU and the U.S. Coast Guard.



The Med MoU 11th Committee meeting 09th – 11th November 2009

Important outcomes of this meeting:

- The Committee has decided to establish the Management Advisory Board (MAB).
- The Committee has granted the Paris MoU an observer status which will further increase co-operation among two organizations.
- The Committee has approved the exchange programme between the Med MoU-BS MoU 2009 for PSCO's.
- The Committee instructed the Secretariat to continue communication with Syrian Maritime Administration to clarify information needed for approving Syrian membership to the Med Mou.



• The 12th Committee meeting of the Med MoU on PSC is scheduled to be held in November, December 2010.

MED MOU INFORMATION CENTRE (CIMED)

- The Committee approved in principle the draft agreement with IMO to define mutual undertakings of data exchange between the Med MoU and IMO and authorized the Med MoU Secretary General to sign the agreement in its final form.
- The committee noted the achievement made on data exchange between Med MoU and Black Sea MoU and instructed the Information Center to maintain and improve that achievement.
- The Committee noted the progress on data exchange with Equasis.

CO-OPERATION WITH OTHER REGIONAL PORT STATE CONTROL AGREEMENTS

Med MoU has inter-governmental status (IGO) since 2006 in IMO meetings. The Med MoU Deputy Secretary participated in the MSC 86 that was held from 27 May to 5 June 2009.

The 11th Committee meeting was held at the same time and venue that the IMO held a Regional Workshop for PSC Officers for the Mediterranean MoU in Malta.

The Fourth IMO Workshop

The Fourth Workshop for Port State Control MOU/Agreement Secretaries and Directors of Information Centers was held from 28 to 30 January 2009 at the IMO headquarters. The Med MoU was represented by its Chairman who chaired the Workshop and its Secretary General. Representatives from the regional PSC agreements and observers from some flag States and industry participated in the workshop. The major issues discussed at the workshop were IMO activities related to PSC, update on activities and decision by the regional PSC agreements, development of regional information systems and training activities.



CO-OPERATION WITH PARIS MOU

Med MoU has established and maintained an effective and close co-operation with Paris MoU, at administrative and technical levels. Representative of the Paris MoU (Deputy General Secretary) attended the 11th Med MoU Committee meeting in Malta. During the period of 2009, continuous efforts and further coordinated actions by the two Memorandums were made.

The Paris 49th Port State Control Seminar

Port State Control Officers from the Mediterranean MoU attended the 49th Port State Control Seminar that was held from 1 to 3 December 2009 in Helsinki – Finland. Med. MoU participated in this seminar.

5th Meeting of the Maritime Safety Sub-Group of the Euro Med Transport Forum Maritime Transport Working Group

The SAFEMED Project Progress Meeting was held in Brussels on the 23 June 2009 and was chaired by REMPEC in its capacity as the implementing body of the Project. The meeting was attended by representatives of the following SAFEMED Project beneficiaries:

Algeria, Egypt, Israel, Jordan, Lebanon, Morocco, Tunisia and Turkey. The EC, EMSA, IMO, Med MoU on PSC and CETMO attended the meeting. The meeting stressed the importance of cooperation among the beneficiary countries themselves, and noted the SAFEMED II Project activities and urged beneficiaries and other stakeholders to commit themselves to offer co-operation. The report of the meeting was presented in the 11th Committee meeting.

COOPERATION WITH TOKYO MOU

The nineteenth basic training course for PSC officers was held in Yokohama, Japan, from 29 June to 17 July 2009. This was the fifth joint training course organized by IMO and Tokyo MOU. Five PSC officers from Abuja MOU, the Viña del Mar Agreement, Caribbean MOU, Indian Ocean MOU and Mediterranean MOU were invited from the IMO. The Maritime Authority of Jordan participated in the course as a representative of the MED MoU.



ANNUAL STATISTCS REPORT 2009

In the following annual statistics the facts and figures of 2009 are listed. The figures show an increase in the number of inspections, deficiencies and slightly increase in the number of detention.

INSPECTIONS

With a total number of 6,966 inspections performed in 2009 the inspection figures showed an increase of 649 inspections (10.3%) compared with the figures of 2008. The greatest contribution for inspections was from Egypt with 2,124 inspections then

from Turkey with 2,044 inspections.

The greatest percentage of inspections was on the "General cargo/multipurpose ship" which was 3,420 inspections (49% of all inspections).

DEFICIENCIES

Number of deficiencies (26,891):

In 2008 the number of deficiencies recorded was 25,234 deficiencies, in 2009 this number increased to a total of 26,891 deficiencies 6.6% compared with 2008. The average number of deficiencies per inspections decreased from 4 in 2008 to 3.8 in 2009. The greatest portion of deficiencies recorded was in "Safety of navigation" with 25.26% of total number of deficiencies, then "Propulsion and auxiliary machinery" with 9.66% of total number of deficiencies.

Number of ships with deficiencies (4,110):

"General cargo/multipurpose ship" recorded the greatest number of deficiencies which is 2,445 deficiencies (60% of total number of ships with deficiencies).

DETENTIONS

The detention figures showed an increase in the number of detentions till 2007 then it decreased to record 629 in 2008 and made slightly increase to record 707 in 2009. The average detention rate in 2009 is 10.15% which is lower than 2004 which showed a detention rate of 14.54%.

The greatest percentage of detentions was on "General cargo/multipurpose ship" which is 557 detentions (79% of total number of detentions).



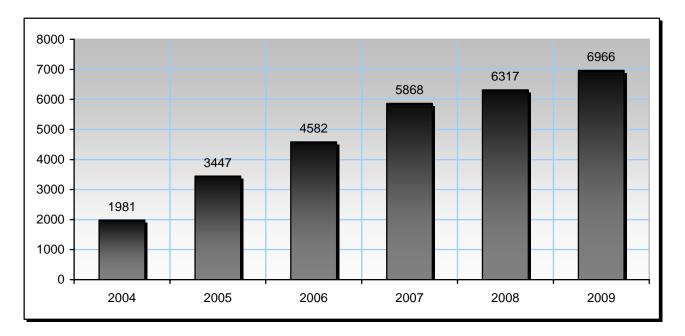
Annual Report 2009



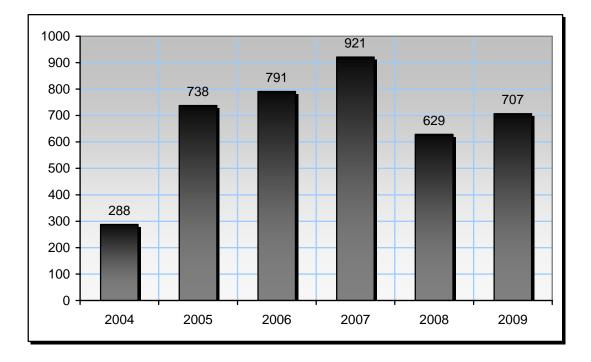
			I	nspection	s						Detention	5		
Country	2004	2005	2006	2007	2008	2009	Total	2004	2005	2006	2007	2008	2009	Total
Algeria	488		7	741	898	409	2543	9	0	3	11	31	17	71
Cyprus														
Egypt	394	103	1320	1360	1692	2124	6993	1	6	180	264	197	222	870
Israel	58			213	185	255	711	7			14	32	47	100
Jordan	209	280	312	363	403	404	1971	13	24	17	29	14	5	102
Lebanon	202	314	292	367	451	530	2156	0	0	0	2	5	10	17
Malta	53	244	279	262	287	292	1417	4	24	24	17	22	9	100
Morocco		456	371	400	720	731	2678		62	85	44	28	19	238
Tunisia		183	232	233	233	177	1058		10	15	12	15	8	60
Turkey	577	1867	1769	1929	1448	2044	9634	254	612	467	528	285	370	2516
	1981	3447	4582	5868	6317	6966	29161	288	738	791	921	629	707	4074

Contribution of Mediterranean MoU Members to Inspections / Detentions in Year 2004-2009

Number of inspections

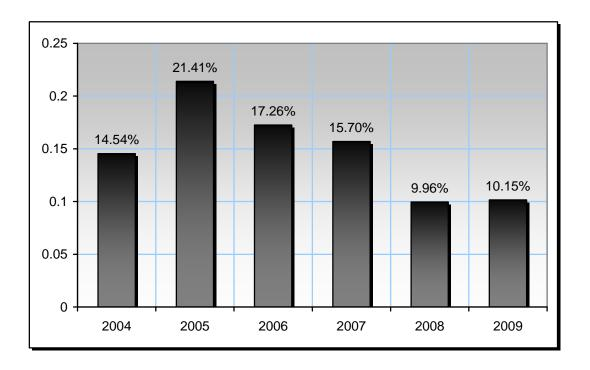






Number of detentions

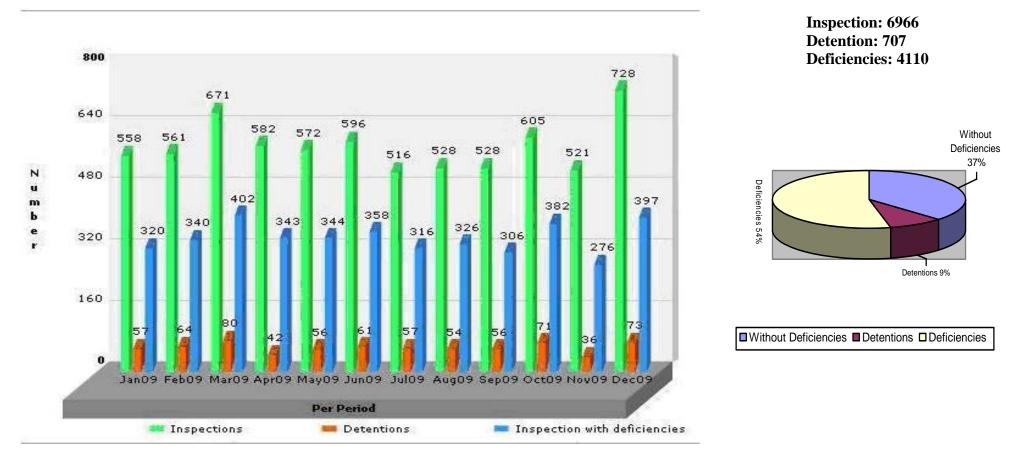
Detentions in % of inspections



MoU inspections for year 2009

Annual Figure

Number of monthly Inspection, Detention and Inspection with deficiencies





Statistics Summary Summary Inspection/Detention/inspection with deficiencies

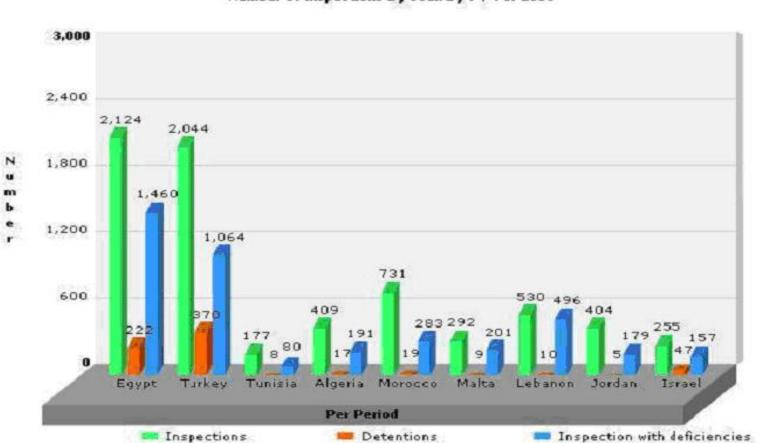
Recapitulation of MOU member's inspections: For 2009

PSC State	Inspections	Inspections with deficiencies	Inspection without deficiencies	Deficiencies - %	Detentions	Detention- %	Detention with classrated Detainable deficiencies
Algeria	409	191	218	46.7%	17	4.16%	1
Cyprus							
Egypt	2124	1460	664	68.74%	222	10.45%	20
Israel	255	157	98	61.57%	47	18.43%	0
Jordan	404	179	225	44.31%	5	1.24%	3
Lebanon	530	496	34	93.58%	10	1.89%	0
Malta	292	201	91	68.84%	9	3.08%	4
Morocco	731	283	448	38.71%	19	2.6%	4
Tunisia	177	80	97	45.20%	8	4.52%	3
Turkey	2044	1063	981	52.01%	370	18.10%	86
Total	6966	4110	2856		707		121



Number of Inspections, Detentions and Inspections with deficiencies per member state

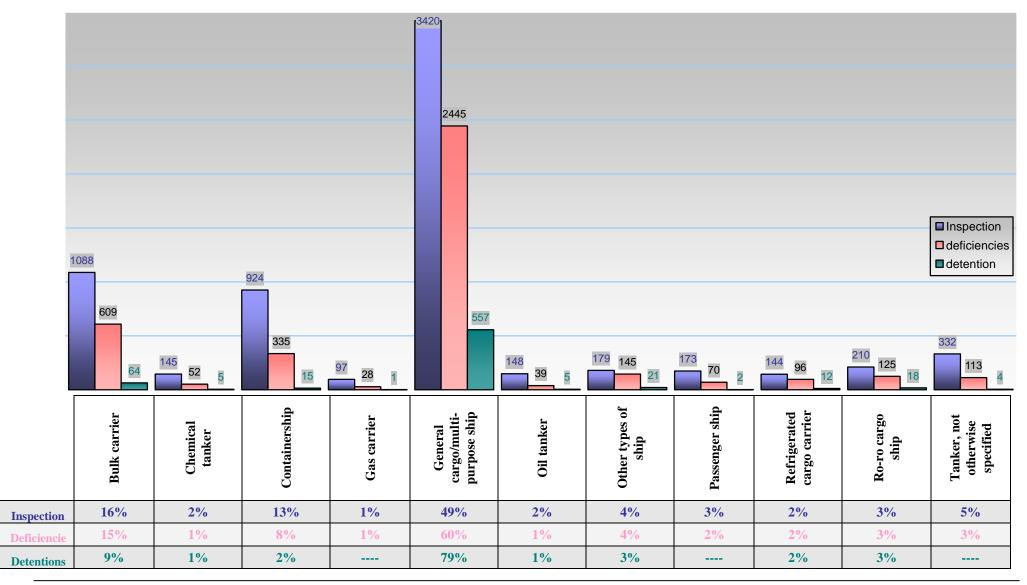
Inspection: 6966 Detention: 707 Deficiencies: 4110



Number of inspections By Country : / For 2009

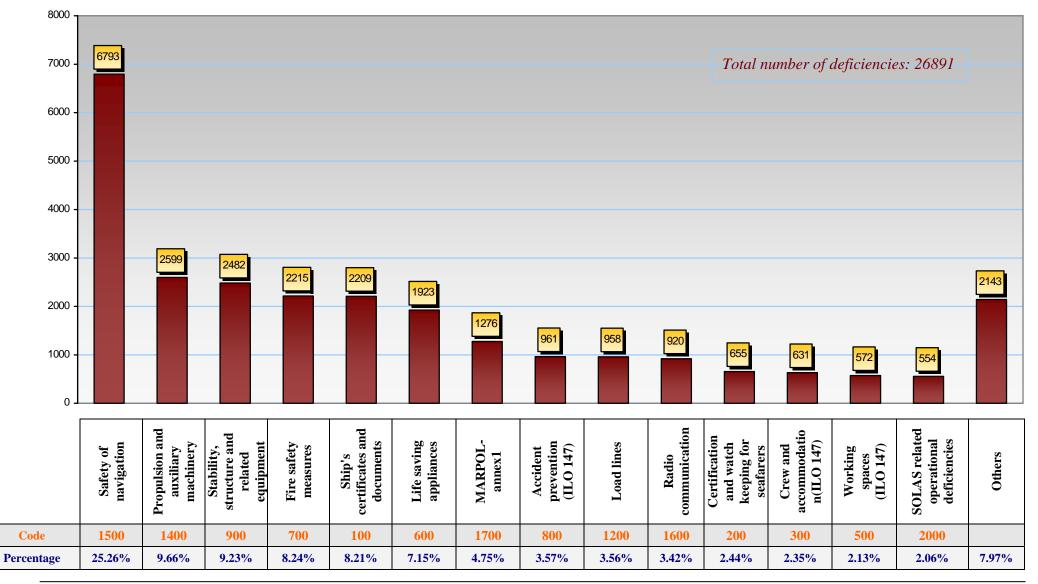


Number and % of inspection, deficiencies and detention per ship's type



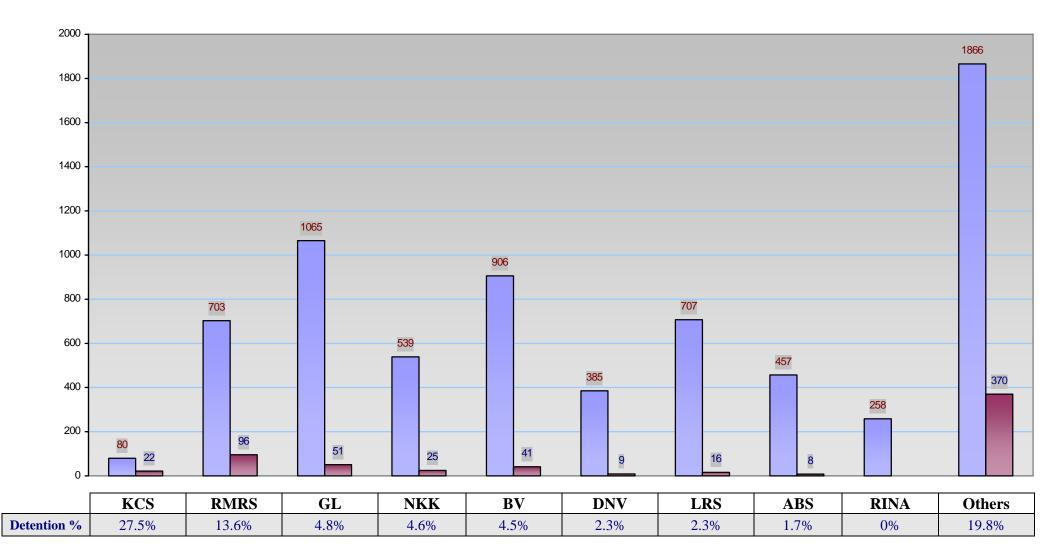
CIMED – Annual Statistics Report – year 2009

Number and % of nature of deficiencies





Number and % of inspection, detention and detention's percentage per major Classification Society





Detailed annual figures

Detail inspection/detention/ % per Flag Administration

Flag State	Inspections	Detentions	Inspections with deficiencies	Detention-%	Inspection-% with deficiencies
Albania	10	6	10	0.6	1
Algeria	4	0	4	0	1
Antigua and Barbuda	425	20	218	4.71%	51.29%
Antilles, Netherlands	57	7	38	12.28%	66.67%
Azerbaijan	7	0	3	0	42.86%
Bahamas	189	6	82	3.17%	43.39%
Bahrain	3	0	1	0	33.33%
Barbados	21	2	10	9.52%	47.62%
Belgium	12	1	2	8.33%	16.67%
Belize	63	4	46	6.35%	73.02%
Bermuda	23	0	5	0	21.74%
Bolivia	31	10	31	32.26%	1
Bulgaria	27	2	15	7.41%	55.56%
Cambodia	243	78	233	32.1%	95.88%
Canada	2	0	0	0	0
Cayman Islands	10	1	6	0.1	0.6
China, Peopole's Rep. Of	42	0	10	0	23.81%
Comoros	119	32	111	26.89%	93.28%
Cook Islands	9	2	9	22.22%	1
Croatia	12	0	7	0	58.33%
Cyprus	133	2	68	1.5%	51.13%
Denmark	40	1	17	2.5%	42.5%
Dominica	23	2	21	8.7%	91.3%
Egypt	18	4	13	22.22%	72.22%



Flag State	Inspections	Detentions	Inspections with deficiencies	Detention-%	Inspection-% with deficiencies
Estonia	4	2	3	50%	75%
Ethiopia	5	0	4	0	80%
Finland	6	0	2	0	33.33%
France	31	0	14	0	45.16%
Georgia	194	46	177	23.71%	91.24%
Germany	85	1	29	1.18%	34.12%
Gibraltar	70	4	28	5.71%	40%
Greece	119	2	44	1.68%	36.97%
Honduras	4	1	4	25%	100%
Hong Kong, China	116	0	37	0	31.9%
India	21	0	7	0	33.33%
Iran (Islamic Republic of)	16	1	13	6.25%	81.25%
Ireland	4	0	1	0	25%
Israel	1	1	1	1	1
Italy	195	7	88	3.59%	45.13%
Jamaica	8	0	3	0	37.5%
Japan	8	0	3	0	37.5%
Jordan	4	2	4	50%	100%
Kiribati	3	0	3	0	100%
Korea, Democratic People's Rep.	21	6	21	28.75%	100%
Korea, Republic of	24	3	16	12.5%	66.67%
Kuwait	6	0	5	0	83.33%
Latvia	8	0	4	0	50%
Lebanon	26	7	21	26.92%	80.77%
Liberia	404	14	149	3.47%	36.88%
Libyan Arab Jamahiriya	7	3	6	42.86%	85.71%
Lithuania	9	0	6	0	66.67%
Luxembourg	18	0	7	0	38.89%



Flag State	Inspections	Detentions	Inspections with deficiencies	Detention-%	Inspection-% with deficiencies
Malaysia	3	0	1	0	33.33%
Malta	624	41	348	6.57%	55.77%
Man, Isle of	39	0	16	0	41.03%
Marshall Islands	213	7	75	3.29%	35.21%
Moldova, Rep. of	113	35	111	30.97%	98.23%
Mongolia	9	3	8	33.33%	88.89%
Morocco	13	1	9	7.69%	69.23%
Netherlands	211	8	92	3.79%	43.6%
Norway	79	1	33	1.27%	41.77%
Pakistan	2	0	2	0	100%
Panama	964	121	577	12.55%	59.85%
Philippines	14	2	8	14.29%	57.14%
Poland	5	1	4	20%	80%
Polynesia, French	1	1	1	100%	100%
Portugal	38	4	19	10.53%	50%
Qatar	13	0	7	0	53.85%
Russian Federation	247	31	176	12.55%	71.26%
Saint Vincent and the Grenadines	220	35	172	15.91%	78.18%
Saudi Arabia	13	1	7	7.69%	53.85%
Serbia & Montenegro	1	1	1	100%	100%
Sierra Leone	150	33	139	22%	92.67%
Singapore	116	2	32	1.72%	27.59%
Slovakia	32	2	26	6.25%	81.25%
Spain	37	1	18	2.7%	48.65%
St. kitts & Nevis	73	23	64	31.51%	87.67%
Sudan	1	1	1	100%	100%
Sweden	7	1	4	14.29%	57.14%



Flag State	Inspections	Detentions	Inspections with deficiencies	Detention-%	Inspection-% with deficiencies
Switzerland	10	0	3	0	30%
Syrian Arab Republic	90	17	81	18.89%	90%
Taiwan, China	2	0	0	0	0
Thailand	38	1	18	2.63%	47.37%
Тодо	50	15	49	30%	98%
Tunisia	5	0	1	0	20%
Turkey	352	20	224	5.68%	63.64%
Tuvalu	3	0	3	0	100%
Ukraine	66	13	56	19.7%	84.85%
United Arab Emirates (UAE)	7	0	4	0	57.14%
United Kingdom	127	2	36	1.57%	28.35%
United Republic of Tanzania	4	3	4	75%	100%
United States of America	12	0	5	0	41.67%
Vanuatu	16	0	11	0	68.75%
Viet Nam	4	0	4	0	100%
Virgin Islands, British	1	0	1	0	100%
Wallis & Futuna Islands	1	0	0	0	0
Total	6317	629	3772		



Nature of deficiency number detailed by Flag Administration

Flag State	100	200	300	400	500	600	700	800	006	1000	1100	1200	1300	1400	1500	1600	1700	1800	1900	2000	2100	2200	2300	2500	2600	2700	2900	3000
Cook Islands	8	3	4	1		4	7	3	8	2		3		8	15	2	2			4			1				1	
Croatia	2				1	2			2			1		3	7	2								1		1		
Cyprus	32	7	5	4	13	13	27	15	20	2	4	8	3	40	59	7	9			9			4	2		4		1
Denmark	4	1				7	3	2	3	3		2		14	19	2	3			1	2		1	1		1	1	
Dominica	9	3	4		1	8	12	4	11		3	5	1	12	43	4	8			2			2	3		2	1	
Egypt	11		1	2	4	5	11	6	8	1	1	5	1	7	12	8	8						1	3		2	2	
Estonia	3					2	1					1			3	7	2						1					
Ethiopia					2		1		1			1		2	4		1							2			1	
Finland	2					1									4		1						1				1	
France	4	3		1	2	3	5	4				3		1	16	1	2			1			1	1				
Georgia	145	31	47	7	27	122	121	51	154	24	10	73	9	127	365	55	88			33	5	1	14	31		9	23	1
Germany	10	2		4	6	5	9	9	3		1	2		4	30	4	5			3	1		1	3				
Gibraltar	11	3				5	5	2	9	1	1	3		11	36	7	9						4	1			1	
Greece	11	7	2	1	3	11	17	9	14	1	1	9	1	14	43	5	10	2		8	1			3			3	
Honduras	2	1	1		5	5		2	1		1	1		3	1		1										1	
Hong Kong, China	11	2	4	2	5	10	4	5	11	1		1		11	34	6	4			2	1		3	8		1		
India	2				2	2						1		1	7	1	1							1				
Iran(Islamic Republic of)	8		1		1	3	11	6	5		1	1		7	12	2	1			2				1			1	
Ireland		1							1																			
Israel	2					1	1	1	3					2	1	1												
Italy	52	11	7	1	2	14	38	11	18	4	2	7	2	29	70	12	22		1	9	1		7	6		4	1	1
Jamaica			1			1			1		1		1	1	10													
Japan	1				1										1					1				1				



Flag State	100	200	300	400	500	600	700	800	006	1000	1100	1200	1300	1400	1500	1600	1700	1800	1900	2000	2100	2200	2300	2500	2600	2700	2900	3000
Jordan						2	7		5					8	55	4	1			3								
Kiribati	4	2				4	2	1	8	1		2		6	10	1	2			1			1					
Korea Democratic People's Rep.	24	6	6	1	2	19	16	12	19	3		10	1	13	49	7	9			4		1	2	4		1	9	
Korea, Republic of	13	1	3	1	5	11	17	6	9	1		10	1	14	24	4	4			1	1		2	3		1	3	
Kuwait	1				2								1	6	3									6			1	
Latvia	4	1	8		4		3	4	1	1		1	1	7	7	1	1											
Lebanon	14	6	4		1	13	11	4	18			5	1	13	40	6	8			1		1		6			1	
Liberia	43	10	13	8	15	33	49	38	56	2	4	35	4	62	139	15	25	1		14	5		6	16	2	4	2	
Libyan Arab Jamahiriya	8	1				6	1	3	2			2		5	10	1	3							3				
Lithuania					1	1	4	2	1		1			4	10	1	1			1			1					
Luxembourg	3	1					3	4	2						3		2			2				1		1		
Malaysia									1																			
Malta	109	51	50	5	28	119	160	49	165	22	19	44	4	183	458	56	80	4	1	21	3	1	20	24	3	11	12	1
Man, Isle of		1	1		2	6	7	5	3	1		1		5	13	4	2			3						1		
Marshall Islands	34	8	3		7	18	32	9	32	6	1	13	2	36	81	11	15			9			4	8	2	3	4	
Moldova, Rep. of	86	45	30	6	22	89	83	48	128	7	5	49	10	132	269	49	45		1	20	2		8	21	1	6	20	
Mongolia	5	2	4		6	6	12		10	1	1	6	1	3	19		4			1				3		1		
Morocco	1		1	4	1	6	8	7	2	1		1		3	10	1	2						2	4				
Netherlands	24	13	6	1	3	16	15	8	25	2	3	8	5	26	118	14	15			15			1	1		4	2	
Norway	10	3	5			9	16	6	8			8		11	33	5	9	3		8		1	3	5		1		
Pakistan	2					1								1	4	1												
Panama	383	136	98	39	86	288	300	112	346	37	34	10 3	40	433	970	120	170	3	1	75	15	2	33	120	13	18	24	
Philippines			1			7	5	3	5		1		1	1	13	3	1									1		
Poland	3					1	2		5			1		4	7		3						1					



Flag State	100	200	300	400	500	600	700	800	006	1000	1100	1200	1300	1400	1500	1600	1700	1800	1900	2000	2100	2200	2300	2500	2600	2700	2900	3000
Polynesia, French	2																											
Portugal	3	4	3	3	2	5	8	3	8			3		5	25	4	6			6			1					
Qatar	2	2			2			2	1					5	3									4				
Russian Federation	60	8	27	8	24	69	95	37	90	5	9	24	1	99	321	31	50	1	1	25	3		8	10		7	2	
Saint Vincent and the Grenadines	107	36	30	11	34	89	104	50	110	22	14	33	6	150	357	45	59		2	29	5	1	11	18	4	6	13	
Saudi Arabia	2	1	4		1	3	2	1	4	1		3	2	2	8		3			2				4		1	1	
Serbia & Montenegro	1				1	2	1	1						2	1		1			2								
Sierra Leone	116	34	31	11	25	114	128	53	122	6	9	60	15	88	336	38	67	2		24	5		14	12	1	7	20	
Singapore	14	2	3	1		5	3	1	4		1	1	1	1	30	5	6		1	3	1	1	2		2			
Slovakia	14	1	4	1	5	11	11	6	16	2	2	6	1	20	46	7	7			3	1			4		1	1	
Spain	6		1		2	11	3		1		2			5	11	7	5						4			2		
St. kitts & Nevis	38	15	15	2	11	52	60	27	80	4		18	2	66	177	18	41			19	3	1	8	7		1	2	
Sudan	6					1	2		4			1		1	2		1											
Sweden	4	1			1		1		5			1			7	2	3											
Switzerland		2				2													1									
Syrian Arab Republic	47	9	12	2	16	53	53	15	71	5	2	19	8	77	182	27	29			9	2	2	2	13	4	5	9	
Taiwan, China																												
Thailand	4		4		2	5	4	3	6		1	4	2	10	7	2	1			1				7			1	
Togo	41	10	12	2	13	55	46	15	47	2	7	36	7	45	116	23	36			10	1		3	16		5	10	
Tunisia					1				1					1	2													
Turkey	71	25	37	8	34	95	82	89	145	7	12	51	7	180	388	29	54	3	2	43	7		4	6	5	13	7	
Tuvalu	1	1				3	4					1		1			1			2								
Ukraine	23	1	8	1	18	27	33	14	38	4	6	11		57	121	18	13	2		5		1	5	2		1	7	



Vanuatu

Viet Nam

United States of America

Virgin Islands, British

Total

NA Y																								•				
Flag State	100	200	300	400	500	600	700	800	006	1000	1100	1200	1300	1400	1500	1600	1700	1800	1900	2000	2100	2200	2300	2500	2600	2700	2900	3000
United Arab Emirates (UAE)		1			1				1	1		1		1	2									1				
United Kingdom	20	2	3		1	4	4	3	5		2	3	3	7	17	1	2			3	1			5		5		
United Republic of Tanzania	11	4	1			4	2		4					6	17	1	2											

വ



MED MOU SECRETARIAT CONTACT DETAILS

Postal Address:	MEDMOU Secretariat, LOURAN - AHMED ZOU EL FAKAR STREET BUILDINGS NO. 2 - 16th FLOOR -ALEXANDRIA; EGYPT		
Email Address :	secretariat@medmou.org		
Website :	www.medmou.org		
Telephone :	+ (203) 5825534		
	+ (203 5825535		
Fax :	+ (203) 5825538		

CIMED Contact Details

Postal Address:	Immeuble Direction de la Marine Marchande-Boulevard Félix Houphouet BOIGNY, 20000, Casablanca - Morocco		
Email Address :	medmouic@medmouic.org		
Website :	www.medmouic.org		
Telephone :	+ (212) 22 27 17 50/43 46 20		
Fax :	+ (212) 22 27 17 63		



MoU Member states Focal Point

44 5	C	B	X L
Algeria	Cyprus	Egypt	Israel
		8	XX
MR. BENYELLES LOTFI	MR. MICHAEL A. MICHAELIDES	R. ADM: MOSTAFA WAHBA	CAPT. ELIEZER STERNBERG
Directeur De la Marine	Marine Surveyor A'		
Marchande et des Ports	Ministry of Communications and	Chairman of Egyptian Authority	Deputy Director Israeli Maritime
Ministere des Transports -	Works Department of Merchant	for Maritime Safety	Administration
	Shipping		
	Kyllinis Street, Mesa Geitonia	Alexandria – Bab Gomrok (1)	15A Pal – Yam St. POB 806,
1, Chemein Ibn Badis EL MOUIZ	4007, Lemesos	Postal code 21513	Haifa 31999, Israel
EL BIAR – Alger.	Postal Address: P.O. Box 56193		
	3305, Lemesos Cyprus		DL
Phone: +213 21920931	Phone: +357 25848 100 - 275	Phone: +203 4832041	Phone: +972 48632080 Fax: +972 48632118
Fax: +213 21926096 E-mail:	Fax: +357 25848200	Fax: +203 4837627	E-mail:
benyelles@ministere-	E-mail:	E-mail:	techni@mot.gov.il
transports.gov.dz	mmichaelides@ dms.mcw.gov.cy	eafms@mot.gov.eg	
Jordan	Lebanon	Malta	Могоссо
	Leomen	e	
	*		×
ENG. AL MOUTASEM AL- SAKET	MR. ABDEL HAFIZ EL KAYSSI	MR. L.C. VASSALLO	MR. ABDELLAH IDRISSI ABOUELFETH
	MR. ABDEL HAFIZ EL KAYSSI General Director of Land &	Registrar-General of Shipping	
SAKET		Registrar-General of Shipping and Seamen	ABOUELFETH
SAKET Director General– Jordan Maritime Authority	General Director of Land & Maritime Transport	Registrar-General of Shipping and Seamen Merchant Shipping Directorate.	ABOUELFETH Deputy Director of Merchant Marine
SAKET Director General– Jordan	General Director of Land &	Registrar-General of Shipping and Seamen	ABOUELFETH Deputy Director of Merchant Marine Direction de la Marine Marchande
SAKET Director General– Jordan Maritime Authority The Hashemite Kingdom of	General Director of Land & Maritime Transport Ministry of Public Works &	Registrar-General of Shipping and Seamen Merchant Shipping Directorate. Malta Maritime Authority Maritime	ABOUELFETH Deputy Director of Merchant Marine
SAKET Director General– Jordan Maritime Authority The Hashemite Kingdom of Jordan P.O.Box 171-Aqaba	General Director of Land & Maritime Transport Ministry of Public Works & Transport Starco Bldg. 3rd Floor - Beirut – Lebanon Phone: +9611 3716 44 - 45	Registrar-General of Shipping and Seamen Merchant Shipping Directorate. Malta Maritime Authority Maritime House Lascaris Wharf Valletta Vlt 01 - Malta Phone: +356 21250350	ABOUELFETH Deputy Director of Merchant Marine Direction de la Marine Marchande Boulevard Félix Houphouët Boigny Casablanca - Maroc Phone: +212 0522434605
SAKET Director General– Jordan Maritime Authority The Hashemite Kingdom of Jordan P.O.Box 171-Aqaba 77110 Jordan Phone: +962 32015858 Fax: +962 32018049	General Director of Land & Maritime Transport Ministry of Public Works & Transport Starco Bldg. 3rd Floor - Beirut – Lebanon	Registrar-General of Shipping and Seamen Merchant Shipping Directorate. Malta Maritime Authority Maritime House Lascaris Wharf Valletta Vlt 01 - Malta	ABOUELFETH Deputy Director of Merchant Marine Direction de la Marine Marchande Boulevard Félix Houphouët Boigny Casablanca - Maroc
SAKET Director General– Jordan Maritime Authority The Hashemite Kingdom of Jordan P.O.Box 171-Aqaba 77110 Jordan Phone: +962 32015858	General Director of Land & Maritime Transport Ministry of Public Works & Transport Starco Bldg. 3rd Floor - Beirut – Lebanon Phone: +9611 3716 44 - 45 Fax: +9611371647	Registrar-General of Shipping and Seamen Merchant Shipping Directorate. Malta Maritime Authority Maritime House Lascaris Wharf Valletta Vlt 01 - Malta Phone: +356 21250350 Fax: +356 21241460	ABOUELFETH Deputy Director of Merchant Marine Direction de la Marine Marchande Boulevard Félix Houphouët Boigny Casablanca - Maroc Phone: +212 0522434605 Fax: +212 0522273340
SAKET Director General– Jordan Maritime Authority The Hashemite Kingdom of Jordan P.O.Box 171-Aqaba 77110 Jordan Phone: +962 32015858 Fax: +962 32018049 E-mail:	General Director of Land & Maritime Transport Ministry of Public Works & Transport Starco Bldg. 3rd Floor - Beirut – Lebanon Phone: +9611 3716 44 - 45 Fax: +9611371647 E-mail: ministry@transportation.gov.lb	Registrar-General of Shipping and Seamen Merchant Shipping Directorate. Malta Maritime Authority Maritime House Lascaris Wharf Valletta Vlt 01 - Malta Phone: +356 21250350 Fax: +356 21241460 E-mail:	ABOUELFETH Deputy Director of Merchant Marine Direction de la Marine Marchande Boulevard Félix Houphouët Boigny Casablanca - Maroc Phone: +212 0522434605 Fax: +212 0522273340 E-mail: dgmf@dmm.gov.ma
SAKET Director General– Jordan Maritime Authority The Hashemite Kingdom of Jordan P.O.Box 171-Aqaba 77110 Jordan Phone: +962 32015858 Fax: +962 32018049 E-mail: jma_relations@nic.net.jo	General Director of Land & Maritime Transport Ministry of Public Works & Transport Starco Bldg. 3rd Floor - Beirut – Lebanon Phone: +9611 3716 44 - 45 Fax: +9611371647 E-mail: ministry@transportation.gov.lb	Registrar-General of Shipping and Seamen Merchant Shipping Directorate. Malta Maritime Authority Maritime House Lascaris Wharf Valletta Vlt 01 - Malta Phone: +356 21250350 Fax: +356 21241460 E-mail: lino.vassallo@transport.gov.mt	ABOUELFETH Deputy Director of Merchant Marine Direction de la Marine Marchande Boulevard Félix Houphouët Boigny Casablanca - Maroc Phone: +212 0522434605 Fax: +212 0522273340 E-mail: dgmf@dmm.gov.ma
SAKET Director General– Jordan Maritime Authority The Hashemite Kingdom of Jordan P.O.Box 171-Aqaba 77110 Jordan Phone: +962 32015858 Fax: +962 32018049 E-mail: jma_relations@nic.net.jo	General Director of Land & Maritime Transport Ministry of Public Works & Transport Starco Bldg. 3rd Floor - Beirut – Lebanon Phone: +9611 3716 44 - 45 Fax: +9611371647 E-mail: ministry@transportation.gov.lb	Registrar-General of Shipping and Seamen Merchant Shipping Directorate. Malta Maritime Authority Maritime House Lascaris Wharf Valletta Vlt 01 - Malta Phone: +356 21250350 Fax: +356 21241460 E-mail: lino.vassallo@transport.gov.mt	ABOUELFETH Deputy Director of Merchant Marine Direction de la Marine Marchande Boulevard Félix Houphouët Boigny Casablanca - Maroc Phone: +212 0522434605 Fax: +212 0522273340 E-mail: dgmf@dmm.gov.ma
SAKET Director General– Jordan Maritime Authority The Hashemite Kingdom of Jordan P.O.Box 171-Aqaba 77110 Jordan Phone: +962 32015858 Fax: +962 32018049 E-mail: jma_relations@nic.net.jo	General Director of Land & Maritime Transport Ministry of Public Works & Transport Starco Bldg. 3rd Floor - Beirut – Lebanon Phone: +9611 3716 44 - 45 Fax: +9611371647 E-mail: ministry@transportation.gov.lb	Registrar-General of Shipping and Seamen Merchant Shipping Directorate. Malta Maritime Authority Maritime House Lascaris Wharf Valletta Vlt 01 - Malta Phone: +356 21250350 Fax: +356 21241460 E-mail: lino.vassallo@transport.gov.mt	ABOUELFETH Deputy Director of Merchant Marine Direction de la Marine Marchande Boulevard Félix Houphouët Boigny Casablanca - Maroc Phone: +212 0522434605 Fax: +212 0522273340 E-mail: dgmf@dmm.gov.ma
SAKET Director General– Jordan Maritime Authority The Hashemite Kingdom of Jordan P.O.Box 171-Aqaba 77110 Jordan Phone: +962 32015858 Fax: +962 32018049 E-mail: jma_relations@nic.net.jo	General Director of Land & Maritime Transport Ministry of Public Works & Transport Starco Bldg. 3rd Floor - Beirut – Lebanon Phone: +9611 3716 44 - 45 Fax: +9611371647 E-mail: ministry@transportation.gov.lb	Registrar-General of Shipping and Seamen Merchant Shipping Directorate. Malta Maritime Authority Maritime House Lascaris Wharf Valletta Vlt 01 - Malta Phone: +356 21250350 Fax: +356 21241460 E-mail: lino.vassallo@transport.gov.mt	ABOUELFETH Deputy Director of Merchant Marine Direction de la Marine Marchande Boulevard Félix Houphouët Boigny Casablanca - Maroc Phone: +212 0522434605 Fax: +212 0522273340 E-mail: dgmf@dmm.gov.ma key
SAKET Director General– Jordan Maritime Authority The Hashemite Kingdom of Jordan P.O.Box 171-Aqaba 77110 Jordan Phone: +962 32015858 Fax: +962 32018049 E-mail: jma_relations@nic.net.jo	General Director of Land & Maritime Transport Ministry of Public Works & Transport Starco Bldg. 3rd Floor - Beirut – Lebanon Phone: +9611 3716 44 - 45 Fax: +9611371647 E-mail: ministry@transportation.gov.lb	Registrar-General of Shipping and Seamen Merchant Shipping Directorate. Malta Maritime Authority Maritime House Lascaris Wharf Valletta VIt 01 - Malta Phone: +356 21250350 Fax: +356 21241460 E-mail: Ino.vassallo@transport.gov.mt	ABOUELFETH Deputy Director of Merchant Marine Direction de la Marine Marchande Boulevard Félix Houphouët Boigny Casablanca - Maroc Phone: +212 0522434605 Fax: +212 0522273340 E-mail: dgmf@dmm.gov.ma key
SAKET Director General– Jordan Maritime Authority The Hashemite Kingdom of Jordan P.O.Box 171-Aqaba 77110 Jordan Phone: +962 32015858 Fax: +962 32018049 E-mail: jma_relations@nic.net.jo Tun MR. SAHBEN Representative of Tunisian Maritime	General Director of Land & Maritime Transport Ministry of Public Works & Transport Starco Bldg. 3rd Floor - Beirut – Lebanon Phone: +9611 3716 44 - 45 Fax: +9611371647 E-mail: ministry@transportation.gov.lb isia	Registrar-General of Shipping and Seamen Merchant Shipping Directorate. Malta Maritime Authority Maritime House Lascaris Wharf Valletta VIt 01 - Malta Phone: +356 21250350 Fax: +356 21241460 E-mail: Ino.vassallo@transport.gov.mt	ABOUELFETH Deputy Director of Merchant Marine Direction de la Marine Marchande Boulevard Félix Houphouët Boigny Casablanca - Maroc Phone: +212 0522434605 Fax: +212 0522273340 E-mail: dgmf@dmm.gov.ma
SAKET Director General– Jordan Maritime Authority The Hashemite Kingdom of Jordan P.O.Box 171-Aqaba 77110 Jordan Phone: +962 32015858 Fax: +962 32018049 E-mail: jma_relations@nic.net.jo	General Director of Land & Maritime Transport Ministry of Public Works & Transport Starco Bldg. 3rd Floor - Beirut – Lebanon Phone: +9611 3716 44 - 45 Fax: +9611371647 E-mail: ministry@transportation.gov.lb isia	Registrar-General of Shipping and Seamen Merchant Shipping Directorate. Malta Maritime Authority Maritime House Lascaris Wharf Valletta Vlt 01 - Malta Phone: +356 21250350 Fax: +356 21241460 E-mail: lino.vassallo@transport.gov.mt Tur Co DR.OZKAI General Director, Under-Secretaria	ABOUELFETH Deputy Director of Merchant Marine Direction de la Marine Marchande Boulevard Félix Houphouët Boigny Casablanca - Maroc Phone: +212 0522434605 Fax: +212 0522273340 E-mail: dgmf@dmm.gov.ma key N POYRAZ t for Maritime Affairs ansport
SAKET Director General– Jordan Maritime Authority The Hashemite Kingdom of Jordan P.O.Box 171-Aqaba 77110 Jordan Phone: +962 32015858 Fax: +962 32018049 E-mail: jma_relations@nic.net.jo Tun Marine Marchande et des Ports – E Goulette - Tunisie	General Director of Land & Maritime Transport Ministry of Public Works & Transport Starco Bldg. 3rd Floor - Beirut – Lebanon Phone: +9611 3716 44 - 45 Fax: +9611371647 E-mail: ministry@transportation.gov.lb isia	Registrar-General of Shipping and Seamen Merchant Shipping Directorate. Malta Maritime Authority Maritime House Lascaris Wharf Valletta VIt 01 - Malta Phone: +356 21250350 Fax: +356 21241460 E-mail: lino.vassallo@transport.gov.mt Tur Co DR.OZKAI General Director, Under-Secretaria General Directorate for Maritime Tr Gasi Mustafa Kemal Bulvari. No.12	ABOUELFETH Deputy Director of Merchant Marine Direction de la Marine Marchande Boulevard Félix Houphouët Boigny Casablanca - Maroc Phone: +212 0522434605 Fax: +212 0522273340 E-mail: dgmf@dmm.gov.ma key N POYRAZ t for Maritime Affairs ansport
SAKET Director General– Jordan Maritime Authority The Hashemite Kingdom of Jordan P.O.Box 171-Aqaba 77110 Jordan Phone: +962 32015858 Fax: +962 32018049 E-mail: jma_relations@nic.net.jo Tun MR. SAHBEN Representative of Tunisian Maritime Marine Marchande et des Ports – E	General Director of Land & Maritime Transport Ministry of Public Works & Transport Starco Bldg. 3rd Floor - Beirut – Lebanon Phone: +9611 3716 44 - 45 Fax: +9611371647 E-mail: ministry@transportation.gov.lb isia	Registrar-General of Shipping and Seamen Merchant Shipping Directorate. Malta Maritime Authority Maritime House Lascaris Wharf Valletta Vlt 01 - Malta Phone: +356 21250350 Fax: +356 21241460 E-mail: lino.vassallo@transport.gov.mt Tur Co DR.OZKAI General Director, Under-Secretaria General Directorate for Maritime Tr	ABOUELFETH Deputy Director of Merchant Marine Direction de la Marine Marchande Boulevard Félix Houphouët Boigny Casablanca - Maroc Phone: +212 0522434605 Fax: +212 0522273340 E-mail: dgmf@dmm.gov.ma key N POYRAZ t for Maritime Affairs ansport



